

SCORE BY QUARTERS

Team	1st	2nd	3rd	4th	Total
West Virginia	10	7	7	7	31
Arizona	0	7	6	13	26

SCORING SUMMARY

Qtr	Time	Scoring Play	V-H
1st	08:09	WVU - #22 M.Hayes II 45 yd FG, 12-48, 06:51	3-0
1st	00:31	WVU - #98 L.Bechdel 14 yd rush (#22 M.Hayes II kick), 10-81, 05:51	10-0
2nd	07:34	ARIZ - #7 Q.Conley 1 yd rush (#33 T.Loop kick), 14-75, 07:57	10-7
2nd	02:55	WVU - #3 H.Clement 3 yd pass from #8 N.Marchiol (#22 M.Hayes II kick), 8-75, 04:39	17-7
3rd	07:59	WVU - #4 C.Donaldson Jr 20 yd rush (#22 M.Hayes II kick), 8-44, 04:54	24-7
3rd	01:18	ARIZ - #84 S.Olson 23 yd pass from #11 N.Fifita (#33 T.Loop kick missed), 6-65, 02:24	24-13
4th	13:31	WVU - #7 T.Ray 54 yd pass from #8 N.Marchiol (#22 M.Hayes II kick), 5-75, 02:47	31-13
4th	08:52	ARIZ - #4 T.McMillan 34 yd pass from #11 N.Fifita (#84 S.Olson pass from #11 N.Fifita failed), 13-75, 04:39	31-19
4th	04:35	ARIZ - #11 N.Fifita 3 yd rush (#33 T.Loop kick), 6-71, 01:27	31-26

TIME DETAILS

Kickoff time: 04:10 PM End of Game: 07:31 PM Total elapsed: 03:20

OFFICIALS

Referee: Kevin Mar Umpire: Gregory Adams Linesman: Bradford Edwards Line judge: Scott Reilly Back judge: Sean Woodson Field judge: Randy Smith Side judge: JB Garza Center judge: Darren Winkley

WEATHER

Weather: Sunny 97 F





FULL GAME

WEST VIRGINIA

RUSHING		I	No.	Ga	ain	Loss	N	et	TD) Lę	J .	Avg
Jahiem White			12	ę	92	0	g	92	0	55	5	7.7
CJ Donaldson Jr			8	4	12	1	4	1	1	20)	5.1
Nicco Marchiol			11	4	45	6	З	89	0	15	5	3.5
Rodney Gallagher III			4	2	21	0	2	21	0	7		5.2
Leighton Bechdel			1	1	4	0	1	4	1	14	1	14.0
Preston Fox			1		0	0		0	0	0		0.0
TEAM			3		0	4	-	4	0	0		-1.3
	Totals	s:	40	2	14	11	2	03	2	55	5	5.1
PASSING			С	-A-	-1	Yds	្រា	D	Lo	ong	S	ack
Nicco Marchiol			18	-22	2-0	198		2		54		1
	Tota	ls:	18	-22	2-0	198		2		54		1
RECEIVING			TA	R	No.	Yar	ds	YA	٩C	TD	L	ong
Justin Robinson			3		3	28	3	2	4	0		15
Kole Taylor			4		3	28	3	2	3	0		15
Jahiem White			4		3	10)	1	6	0		6
Traylon Ray			3		2	78	3	2	4	1		54
Hudson Clement			2		2	20)	()	1		17
Rodney Gallagher III			3		2	14	ł	1	5	0		15
Jaylen Anderson			1		1	9		1	1	0		9
Treylan Davis			1		1	8		Ę	5	0		8
CJ Donaldson Jr			1		1	3		-	1	0		3
	Tota	ls:	22	2	18	19	8	11	19	2		54
PUNTING			No	•	Yds	s Ave	3	Lo	ng	In2	0	тв
Oliver Straw			3		138	46.	0	4	7	1		0
	Tota	ls:	3		138	46.	0	4	7	1		0
RETURNS	I	Pun	nt			Kicko	off			Inter	cel	ot
	No	Yds	s L	g	No	Yds		-g	No) Ye	st	Lg
Preston Fox	1	0	()	0	0		0	0	()	0
Totals:	1	0	0)	0	0		0	0	()	0
FIELD GOALS			Q	tr	-	Time		Dis		1	Result	
Michael Hayes II			15	st	(08:09		4	-	G	iOC	D
KICKOFFS			No).	Ya	ards	1	٩vg		ТВ	1	ОВ
Michael Hayes II			6		3	384	6	64.0)	3		0

Rush

92

0

41

39

Rcv

10

78

3

0

KR

0

0

0

0 0

PR IR

0 0

0

0

0

0

0

Total

102

78

44

39

ARIZONA

RUSHING	No.	Gain	Loss	Net	TD	Lg	Avg
Quali Conley	16	74	2	72	1	18	4.5
Chris Hunter	1	7	0	7	0	7	7.0
Kedrick Reescano	3	4	0	4	0	2	1.3
Noah Fifita	5	12	17	-5	1	7	-1.0
Totals:	25	97	19	78	2	18	3.1

PASSING			C-A	- I	Yds	TD	Lo	ng	Sack
Noah Fifita			21-3	2-0	294	2	4	.9	2
Tetairoa McMillan			1-2	-0	14	0	1	4	0
	Tot	als:	22-3	4-0	308	2	4	9	2
RECEIVING			TAR	No.	Yard	s Y/	AC	TD	Long
Tetairoa McMillan			13	10	202	3	88	1	49
Chris Hunter			3	3	26	2	25	0	16
Sam Olson			2	2	32		4	1	23
Quali Conley			2	2	14	1	7	0	7
Keyan Burnett			3	2	12		В	0	6
Noah Fifita			2	1	14	1	0	0	14
Jeremiah Patterson			3	1	7		0	0	7
Kedrick Reescano			1	1	1	:	3	0	1
Montana Lemonious-Craig			1	0	0		0	0	0
	Tot	als:	30	22	308	1	05	2	49
PUNTING			No.	Yds	Avg	Lo	ng	In20	ТВ
Michael Salgado-Medina			3	130	43.3	4	8	2	0
	Tot	als:	3	130	43.3	4	8	2	0
RETURNS		Pun	t		Kickol	f	I	ntere	cept
	No	Yds	Lg	No	Yds	Lg	No	Yd	s Lg
Jeremiah Patterson	2	3	4	2	41	29	0	0	0
Totals:	2	3	4	2	41	29	0	0	0
FIELD GOALS			Qtr	Т	ime	Di	st	Re	sult

KICKOFFS	No.	Yard	s	Avg	тв	OB
Tyler Loop	5	325		65.0	5	0
ALL-PURPOSE	Rush	Rcv	KR	PR	IR	Total
Tetairoa McMillan	0	202	0	0	0	202
Quali Conley	72	14	0	0	0	86
Jeremiah Patterson	0	7	41	3	0	51
Chris Hunter	7	26	0	0	0	33

Nicco Marchiol FUMBLES

Jahiem White

CJ Donaldson Jr

Traylon Ray

West Virginia - Nicco Marchiol 1-0

ALL-PURPOSE

Arizona - Quali Conley 1-1, Jeremiah Patterson 1-0





Running84Pensing813Pensing01NET YARDS RUSHINO20376Rushing Attempts4025Arerage Per Rush5.13.11Rushing Attempts21497Yards Galord Hushing21497Yards Galord Hushing1119NET YARDS PASSING98308Completions-Attempts9.09.1Average Per Completion11.014.0Passing Touchdowis22Average Per Completion10.09.0Average Per Completion10.09.0Average Per Completion10.09.0Average Per Completion10.09.0Average Per Completion10.09.0Total OFFENER YARDS6269Average Self Completion656.5Furthles: Number/Yards7485.30UTINS -YARDS3.1383.100Average Yards Per Put46.043.3Net Yards Per Put46.06.0Net Yards Per Put46.06.0Net Yards Per Put6.345.35Inside 2000Touchtacks00Pariatch0.00.0Touchtacks00.0Net Yards Per Kokoff6.344.23Net Yards Per Kokoff0.00.0Net Yards Per Kokoff0.00.0Net Yards Per Kokoff0.00.0Net Yards Per Kokoff0.0 <t< th=""><th>FULL GAME</th><th>WVU</th><th>ARIZ</th></t<>	FULL GAME	WVU	ARIZ
Passing813Pready01NET YARDS RUSHING28378Rushing Altempts4025Rushing Touchdoons22Yards Gained Rushing1119Yards Gained Rushing1119Carryado Per Pault1822022340Carryado Per Compiellion11014.0Averago Per Altempti90.081Averago Per Compiellion10.014.0Averago Per Compiellion10.0388Carly Carryado Per Compiellion10.0388Total OFFENSE YARDS6289Varada Gain Marting1021Pessing Touchdoore22Total OFFENSE YARDS31383130Total OFFENSE YARDS31383130Varada Gain Per Pay6565Total OFFENSE YARDS31383130Varada Gain Per Pay6545.3Total OFFENSE YARDS31383130Varada Sand Per Pay6545.3Total OFFENSE YARDS31383130Varada Sand Per Pay6545.3Total Defense YardS67.445.3Varada Sand Per Pay6363.4Varada Yarda Per Pay6363.4Nerada Yarda63.453.25Varada Yarda Per Pay63.453.25Varada Yarda Per Varda63.453.25Varada Per Varda Per Varda63.463.4Varada Per Pay63.463.4Varada Per Varda<	FIRST DOWNS	16	18
Passing813Pensity01Net Y ADDS RUSHING20078Rushing Attempts40025Rushing Touchdowns22Vards Gaind Rushing21497Vards Gaind Rushing11019Wards Gaind Rushing11019Campelions-Attempts-Imi18-22.022.34-00Average Per Kampts-Imi10.010.010.0Average Per Campelion10.010.010.0Average Per Campelion10.0366366Total OFFENSE VARDS401366361Average Per Campelion1.01.01.0Average Per Campelion1.0366361Total OFFENSE VARDS401368361Total OFFENSE VARDS401368361Total OFFENSE VARDS401368361Total OFFENSE VARDS401368361Total OFFENSE VARDS401361361Vareage Varia See Yout40.0361361Unitable See Yout46.045.3361Unitable See Yout46.046.3361Vards Gaind Marks001Per Nath45.045.3361Nu Yands Yee Kickit46.045.3361See Yands0.011Nu Yands Yee Kickit0.011Nu Yands Yee Kickit0.011Nu Yands Yee Kickit0.00.01<	Rushing	8	4
Prently01Prot YANDS RUSHING200578Rushing Autempts4025Average Por Bush5.13.1Rushing Touchdome22Yards Gained Rushing21497Yards Cast Rushing1119NET YANDS PASSING188308Completions-Attempts Int182-2022.84-0Average Per Attempts Int86.2022.84-0Average Per Completions10.09.1Average Per Completion10.014.0Passing Touchdowns22Cotal Offense UARDS6.56.5Cotal Offense UARDS6.56.5Cotal Offense UARDS3.183.100Average Rei Completion1.0-02.1Penalties: Number-Lost1.0-02.1Penalties: Number-Lost1.0-02.1Penalties: Number-Kath7.485.30Average Xirds Per Punt46.045.3Average Xirds Per Punt46.045.3Inside 2012Stards00Couchbacks00Stards35Far Cath0.00Vards Per Plust6.56.5Inside 2012.2Stards0.00Couchbacks00Stards35Average Per Plust6.66.5Inside 200.00Part Stards3.65Average Per Plust0.0	-	8	13
NEY ANDS RUSHING20078Rushing Atomoto40045Arenge Per Rush5.13.1Rushing Touchdowns22Vade Gained Hushing1119Yade Gained Hushing1197Yade Gained Hushing1098Completions-Attempts-Inti16.2022.24-0Avenage Per Attempts-Inti10.09.0Avenage Per Completion10.014.0Passing Touchdowns22TOTAL OFFENSE YABDS401386Total offense parks6.56.5Runtles: Number-Lost1-02.1Purtles-YABDS3.1383-3130Avenage Park Park46.043.3Purtles-YABDS3.1383-3130Avenage Park Park46.043.3Purtles-YABDS00Avenage Vards Per Park00Purtles-YABDS6.3645.3So Yards00Couchbacks00Partabh0.01Rushag Per Kutoff6.845.3Ner Yards0.00Partabh0.00Partabh0.00Nords Per Kutoff0.00Nords Per Kutoff0.00Nords Per Kutoff0.00Nords Per Kutoff0.00Avenage Per Rutom0.00Nords Per Kutoff0.00Avenage Per Rutom0.00Avenage Per Rutom0.0 <td>-</td> <td>0</td> <td>1</td>	-	0	1
Average Per Rush5.13.1Pachsing Touchoms22Yards Gained Rushing21497Yards Cained Rushing1119Pack Salaned Rushing18308Completions-Attempts-Int18-2022-340Average Per Attempt10.014.0Average Per Attempt10.014.0Average Per Completion11.014.0Passing Touchothoms22TOTAL OFFENSE YARDS401386Total offense plays6.56.5Vareage Gain Per Play6.56.5Fumbles: Number-Lost1.02.1Purter-YARDS31383.130Neverage Varia Per Punt4545.3Inside 2012Touchbacks00Touchbacks01Solv Yards0.01Touchbacks35Fair Catch0.01Neverage Varia Prickoff41.340Touchbacks35Fair Catch Yards0.00.0Neverage Varia Prickoff0.00.0Neverage Per Return0.00.0Neverage Varia Prickoff0.00.0Neverage Per Return0.00.0Neverage Per Return0.00.0Neverage Per Return0.00.0Neverage Per Return0.00.0Neverage Per Return0.00.0Neverage Per Return0.00.0Neverage Per Return <td< td=""><td>NET YARDS RUSHING</td><td>203</td><td>78</td></td<>	NET YARDS RUSHING	203	78
Average Per Rush5.13.1Pachsing Touchoms22Yards Gained Rushing21497Yards Cained Rushing1119Pack Salaned Rushing18308Completions-Attempts-Int18-2022-340Average Per Attempt10.014.0Average Per Attempt10.014.0Average Per Completion11.014.0Passing Touchothoms22TOTAL OFFENSE YARDS401386Total offense plays6.56.5Vareage Gain Per Play6.56.5Fumbles: Number-Lost1.02.1Purter-YARDS31383.130Neverage Varia Per Punt4545.3Inside 2012Touchbacks00Touchbacks01Solv Yards0.01Touchbacks35Fair Catch0.01Neverage Varia Prickoff41.340Touchbacks35Fair Catch Yards0.00.0Neverage Varia Prickoff0.00.0Neverage Per Return0.00.0Neverage Varia Prickoff0.00.0Neverage Per Return0.00.0Neverage Per Return0.00.0Neverage Per Return0.00.0Neverage Per Return0.00.0Neverage Per Return0.00.0Neverage Per Return0.00.0Neverage Per Return <td< td=""><td>Rushing Attempts</td><td>40</td><td>25</td></td<>	Rushing Attempts	40	25
Rushing Touchdowns22Yards Gained Pushing21497Yards Gained Pushing1119Net Y Ards Da Nashing1119Net Y Ards Da Nashing18208Completions-futmers-Int18.22-022.34-0Average Per Completion11.014.00Passing Touchdowns22Contal Offers K YARDS401386Total Offers Pays6.259Average Per Completion1.02.1Penatines: Number Varias7.485.30PUNTS-YARDS3-1333-130Average Varias7.485.30PUNTS-YARDS3-1333-130Average Varias7.485.30PUNTS-YARDS3-1333-130Net Yards Per Punt46.043.3Insida 201250- Yards00Touchbacks00Fair catch01Net Yards Per Kickoff41.340Touchbacks35Fair catch Yards0.406.50Net Yards Per Kickoff0.406.50Net Yards Per Kickoff0.406.50Punt returns: Number-Yards-TD0-040.40Vaerage Varia Fer Kickoff0.406.23Average Varia Fer Kickoff0.406.50Net Yards006.50Net Yards0.400.40Vaerage Varia Fer Kickoff0.400.40Net Stards Fer Kickoff0.400.40		5.1	3.1
Yands Lai Rushing 11 19 NET YARDS PASSING 198 308 Completions-Attempts-Int 18-22-0 22-34-0 Average Per Attempt 9.0 9.1 Average Per Completion 11.0 14.0 Passing Touchdowns 2 2 Total Oftense YARDS 62 59 Average PC Completions 6.5 6.5 Total oftense plays 6.2 59 Average Scale Scale 6.5 6.5 Penalties: Number-Lost 1-0 2-1 Penalties: Number-Vards 7-48 5-30 PUNTS-YARDS 6-138 3130 Average Yards Per Punt 46.0 43.3 Insida DO 0 0 Fair catch 0 0 Touchbacks 0 0 Touchbacks 3 5 Part Catch YardS 6-364 5-325 Average Yards Per Klickoff 4-13 40 Touchbacks 3 5 Puratur	Rushing Touchdowns	2	2
NET YARDS PASSING199308Completions-Attempts-Int1822-02234-0Average Per Attempt9.09.1Average Per Attempt11.014.0Passing Toculotowns22TOTAL OFFENSE YARDS401386Total offense plays6298Average Sar Per Play6.56.5Fumbles: Number-Lost1-02-1Paralites: Number-Lost7-485-30PurtS-YARDS3-1383-130Average Sar Per Play46.043.3Net Yards Per Punt46.043.3Inside 2012Tocubacks00Tocubacks00Tocubacks00Tocubacks35Far Catch46.065.0Net Yards Per Klooff64.065.0Net Yards Per Klooff6.00Touchbacks35Far Catch Yards0.00Net Yards Per Klooff0.00Net Yards Per Klooff0.00 <td>Yards Gained Rushing</td> <td>214</td> <td>97</td>	Yards Gained Rushing	214	97
Completions-Attempts-Init18-22-022-34-0Average Per Completion9.09.1Passing Touchdowns22Passing Touchdowns22Total OffenENEX VANDS401386Total OffenENEX VANDS6565Average Gain Per Play6565Combies: Number-Lost1-02-1Perralles: Number-Vards7-485-30PUNTS-VANDS3-1333-130Average Gain Per Play6543.3Not Yards Per Punt46.043.3Average Yards Per Punt65.06.5Stor Yards00Touchbacks00Stor Yards00Concortex Stor45.045.0Average Yards Per Klekoff64.065.0Net Yards Per Klekoff0.00Net Yards Per Klekoff0.00.0Net Yards Per Klekoff0.00.0Average Per Retur0.00.0Norder Per Retur0.00.0Number Yards-TD0-0-00-0Vaerage Per Retur0.00.0Average Per Retur0.00.0Number Yards-TD0-0-00-0Number Yards-TD0-0-00-0Number Yards-TD0-0-00-0Number Yards0 <t< td=""><td>Yards Lost Rushing</td><td>11</td><td>19</td></t<>	Yards Lost Rushing	11	19
Average Per Amergin9.09.1Average Per Completion11.014.0Passing Touchdowns22TOTAL OFFENSE YARDS401386Total offense plays6.56.5Fundies: Number-Lost1-02.1Punters: Number-Lost1-02.1Punters: Number-Lost7.485.0Punters: Number-Lost4.6.04.3.3Punters: Number-Yards3.104.3Average Yards Per Punt4.6.04.3.3Inside 20120Touchbacks00Touchbacks00Touchbacks5.3255.325Average Yards Per Kickoff4.6.06.5.0Not Yards Per Kickoff4.340Not Yards Per Kickoff4.340Steir Catch Yards35Pair catch00Pair catch Wards3.35Steir Catch Yards0.02.41-0Not Yards Per Kickoff0.02.41-0Average Per Return0.00.0Average Per Return0.00.0Average Per Return0.00.0Introduction: Number Yat-TD0.0-00.0Average Per Return0.00.0Average Per Return0.00.0Average Per Return0.00.0Average Per Return0.00.0Average Per Return0.00.0Average Per Return0.00.0Average Per Return0.0 <td< td=""><td>NET YARDS PASSING</td><td>198</td><td>308</td></td<>	NET YARDS PASSING	198	308
Average Per Completion 11.0 14.0 Passing Touchdowns 2 2 Total offense Parks 62 99 Average Gain Per Play 6.5 6.5 Fumbles: Number-Vards 7.48 5.30 PurtIS* VARDS 313.8 3.130 Average Marks Per Punt 46.0 43.3 Average Vards Per Punt 46.0 43.3 Net Yards Per Punt 46.0 0 Inside 20 1 2 50 + Yards 0 0 Touchbacks 0 0 Fair Catch 0 1 Vards Per Kickoff 66.384 5.325 Average Vards Per Kickoff 64.0 65.0 Net Yards Per Kickoff 41.3 40 Touchbacks 3 5 Fair Catch Yards 0 0 Punt returns: Number Yards TD 0.0 0.2 Vards Per Kickoff 0.0 0.2 Incerceptions: Number Yards TD 0.0 0.0	Completions-Attempts-Int	18-22-0	22-34-0
Pasing Touchdowns22TOTA OFFENSE YARDS401386TOtal offense plays6.56.5Average Qain Per Play6.56.5Penalties: Number-Lost7.485.30PuntS: Number-Yards7.485.30PUNTS-YARDS3.1383.130Average Yards Per Punt6.643.3Nevage Yards Per Punt4543.3Inside 2000Touchbocks00Fair catch00Touchbocks6.3445.325Average Yards Per Kickoff41.340Nev Yards Per Kickoff41.340Touchbocks35Fair Catch Namber Yards-TD10-02.340Nev Yards Per Kickoff0.00Punt returns: Number Yards-TD0.00.410Average Per Return0.00.410Kockoff returns: Number Yards-TD0.00.410Average Per Return0.00.0Fair Catch Yards00Postession Time0.00.410Fair Catch Yards00Postession Time0.00.410Fair Catch Yards00Postession Time0.00.410Fair Catch Yards00Postession Time0.10.00Fair Catch Yards00Postession Time0.32Catch Yards0.32Pastession Time0.32Sair Catch Yards0.3 <td></td> <td>9.0</td> <td>9.1</td>		9.0	9.1
TOTAL OFFENSE YARDS401386Total offense plays6259Average Gain Per Play6.56.5Fumbles: Number-Lost1-02.1Penalties: Number-Lost1-02.1Penalties: Number-Yards7.485.30PUNTS-YARDS3.1383-130Average Yards Per Punt46.043.3Inside 2012So + Yards00Touchbacks00Fair catch01Average Yards Per Kickoff6.3845.325Average Yards Per Kickoff6.4065.0Net Yards Per Kickoff6.4065.0Net Yards Per Kickoff6.00Net Yards Per Kickoff6.00Net Yards Per Kickoff0.01.5Fair catch Yards0.01.5Fair Catch Yards0.00Pour terums: Number-Yards-TD0.00.0Average Per Retur0.00.0Average Per Retur0.00.0Average Per Retur0.00.0Noreage Per Retur0.00.0Possession Time35.0424.56Lit Quarter0.85.460.606Autorer0.85.460.606Tind-Down Conversions7.166.12Fourbown Conversions3.32.2Touchbacks3.32.2Touchbacks3.32.2Touchbacks3.32.2Touchbacks3.32.2Average Per Retur <td>Average Per Completion</td> <td>11.0</td> <td>14.0</td>	Average Per Completion	11.0	14.0
Total oftense plays6259Average Gain Per Play6.56.5Penalties: Number-Lost1.02.1Penalties: Number-Yards7.485.30PUNTS-YARDS3.1383.130Average Yards Per Punt46.043.3Net Yards Per Punt4543.3Inside 2012So Yards00Touchbacks00Fair catch01KICKOFF-YARDS6.3845.325Average Yards Per Kickoff64.065.0Net Yards Per Kickoff6.343Touchbacks35Fair catch00Touchbacks35Part teurus: Number Yards-TD0.00Average Per Return0.01.5Net Yards Per Kickoff0.00.0Average Per Return0.00.0Average Per Return0.00.0Average Per Return0.00.0Net South Stratt0.00.0Puntel teurus: Number Yds-TD0.0-00.0Puntel Returns: Number Yds-TD0.0-00.0 <td>Passing Touchdowns</td> <td>2</td> <td>2</td>	Passing Touchdowns	2	2
Average Gain Per Play6.56.5Fumbles: Number-Lost1-02.1Puntles: Number-Yards7.485.30PUNTS-YARDS3.1383.130Average Yards Per Punt46.043.3Inside 201250 + Yards00Touchbacks00Fair catch01Nerge Yards Per Kickoff6.3845.325Average Yards Per Kickoff6.4.06.5.0Net Yards Per Kickoff6.4.06.5.0Net Yards Per Kickoff6.4.06.5.0Net Yards Per Kickoff6.1.340Touchbacks35Pair Catch Yards0.00Net Yards Per Kickoff0.00Net Yards Per Kickoff0.00Punt returns: Number Yards-TD0.02.5.0Average Per Return0.00.0Average Per Return0.00.0Average Per Return0.00.0Posseassion Time35.0424.5611 Cluater12.4202.182nd Quarter0.536.06Yards0.10.0Audarer0.56.06Third-Down Conversions7.166.12Field goals0.10.0Sacks By: Number Yards32Touchbacks32Part Teure3.32Part Teure3.32Part Teure3.32Part Teure0.10.0Sacks By:	TOTAL OFFENSE YARDS	401	386
Fundbes: Number-Yards 1-0 2-1 Penaltis: Number-Yards 7-48 5-30 PUNTS-YARDS 3-138 3-130 Average Yards Per Punt 46.0 43.3 Net Yards Per Punt 45 43.3 Inside 20 1 2 50+ Yards 0 0 Touchbacks 0 0 Fair catch 0 1 KICKOFF-VARDS 6384 5325 Average Yards Per Kickoff 64.0 65.0 Net Yards Per Kickoff 41.3 40 Touchbacks 3 5 Fair Catch Yards 0 0 Net Yards Per Kickoff 10-0 2-3-0 Purt returns: Number-Yards-TD 0-0 0 Average Per Return 0.0 0 Net Yards Per Return 0.0 0 Pumble Returns: Number-Yards-TD 0-00 0 Purs Heturn 0.0 0 0 Purs Heturn 0.0 0 0	Total offense plays	62	59
Penalties: Number Yards7485-30PUNTS-VARDS3-1383-130Average Yards Per Punt46.043.3Net Yards Per Punt4543.3Inside 201250+ Yards00Touchbacks00Touchbacks01KICKOFF-VARDS63645.225Average Yards Per Kickoff64.065.0Net Yards Per Kickoff41.340Touchbacks35Average Yards Per Kickoff100Net Yards Per Kickoff10.02.3-0Net Yards Per Kickoff0.01.5Fair Catch Yards00Punt tetums: Number Yards-TD0.0-02.41-0Average Per Return0.00.0Furt tetus: Number Yds-TD0.0-000.0-0Furt ber Returns: Number Yds-TD0.0-000.0-0Funtelenceutors: Number Yds-TD0.0-000.0-0Funtele Returns: Number Yds-TD0.0-000.0-0Funtele Returns: Number Yds-TD0.0-000.0-0Funde Returns: Number Yds-TD0.0-000.0-0 <td>Average Gain Per Play</td> <td>6.5</td> <td>6.5</td>	Average Gain Per Play	6.5	6.5
PUNTS-YARDS3-1383-130Average Yards Per Punt4543.3Net Yards Per Punt4543.3Inside 201250- Yards00Touchbacks00Fair catch01KICKOFF-YARDS6.3845.325Average Yards Per Kickoff41.340Touchbacks35Fair Catch200Net Yards Per Kickoff41.340Touchbacks35Fair Catch Yards0.01.5Fair Catch Yards Per Rickoff0.01.5Average Per Return0.00.0Average Per Return0.00.0Average Per Return0.00.0Nurber-Yds-TD0-00.0Punt et uris: Nurber-Yds-TD0-00.0Stickoff returns: Nurber-Yds-TD0-00.0Punse Returns: Nurber-Yds-TD0-00.0Stickoff returns: Nurber-Yds-TD0.00.0Stickoff returns: Nu	Fumbles: Number-Lost	1-0	2-1
Average Yards Per Punt 46.0 43.3 Net Yards Per Punt 45.0 43.3 Inside 20 1 2 50+ Yards 0 0 Touchbacks 0 0 Fair catch 0 1 KICKOFF-YARDS 6.384 5.325 Average Yards Per Kickoff 64.0 65.0 Net Yards Per Kickoff 41.3 40 Touchbacks 3 5 Fair Catch Vards 20 0 Punt returns: Number-Yards-TD 10-0 2.30 Average Per Return 0.0 1.5 Kickoff returns: Number-Yards-TD 0-0-0 0 Funt returns: Number-Yards-TD 0-0-0 0 Funt returns: Number-Yards-TD 0-0-0 0 Funterceptions: Number-Yds-TD 0-0-0 0 Funde Returns 35.04 24.56 Funde Returns: Number-Yds-TD 0-0-0 0 Sourage Per Return 0.0 0 Rotarget 7.52 0.706 <	Penalties: Number-Yards	7-48	5-30
Net Yards Per Punt4543.3Inside 201250+ Yards00Fair catch01KICKOFF-YARDS6.8445.325Average Yards Per Kickoff61.065.0Net Yards Per Kickoff41.340Touchbacks200Pair Catch Yards200Punt returns: Number-Yards-TD1-0.02.30Average Par Feltum0.01.5Average Par Feltum0.02.41.0Average Per Feltum0.00.0Average Per Feltum0.00.0Average Per Feltum0.00.0Miscellaneous Yards0.00.0Possession Time35:0424:561st Quarter0.53:640.02nd Quarter07:5207:084th Quarter0.53:640.60:66Third-Down Conversions442.2Fourth-Down Conversions3.32.2Touchbards3.32.2Touchbards3.32.2Touchbards3.32.2Touchbards3.32.2Touchbards3.32.2Touchbards3.32.2Touchbards3.32.2Touchbards3.32.2Touchbards3.32.2Touchbards3.32.2Touchbards3.32.2Touchbards3.32.2Touchbards3.32.2Touchbards3.32.2Tou	PUNTS-YARDS	3-138	3-130
Inside 201250+ Yards00Touchbacks00Fair catch01KICKOFF-YARDS6-3845-325Average Yards Per Kickoff64.065.0Net Yards Per Kickoff41.340Touchbacks35Fair Catch Yards200Punt returns: Number-Yards-TD1-0-02-3-0Average Per Return0.01.5Kickoff returns: Number-Yds-TD0-0-02-41-0Average Per Return0.02.5Interceptions: Number-Yds-TD0-0-00-0Punt returns: Number-Yds-TD0-0-00-0Wiesellaneous Yards00Possesion Time5:3609:241st Quarter05:3609:242nd Quarter05:3609:24Fourth-Down Conversions442.2Red Zone Scores-Chances3-32Touchdowns3-32Field Goals00Sticks By: Number-Yards2-171-6PAT Kicks442-3PDIThEret Stick Sti	Average Yards Per Punt	46.0	43.3
50+ Yards00Touchbacks00Fair catch01KCKOFF-YARDS63845-325Average Yards Per Kickoff64.066.0Net Yards Per Kickoff3.40Touchbacks35Fair Catch Yards200Punt returns: Number Yards-TD1-0-02-3-0Average Per Return0.01.5Kickoff returns: Number Yds-TD0-0.02-41-0Average Per Return0.020.5Interceptions: Number Yds-TD0-0.00-0Punt returns: Number Yds-TD0-0.00.0Possesion Time35:0424:561st Quarter05:3609:243rd Quarter07:5207:084th Quarter05:5466:06Flurd-Down Conversions7-166-12Fourth-Down Conversions32-2Touchdowns32-2Touchdowns32-2Touchdowns32-2Fleid goals00Sacks By: Number-Yards2-171-6PAT Kicks4-42-32PS Conversions6-142-32PS Conversions6-142-32PS Conversions6-146-14Field Goals1-10-0	Net Yards Per Punt	45	43.3
Touchbacks 0 1 Fair catch 0 1 KICKOFF-YARDS 6384 5.325 Average Yards Per Kickoff 64.0 66.0 Net Yards Per Kickoff 41.3 40 Touchbacks 3 5 Fair Catch Yards 0 0 Punt returns: Number-Yards-TD 1-0.0 2.3-0 Average Par Return 0.0 1.5 Kickoff returns: Number-Yds-TD 0-0 2.41-0 Average Per Return 0.0 2.0.5 Interceptions: Number-Yds-TD 0-0.0 0.0 Functe Returns: Number-Yds-TD 0-0.0 0.0 Functer Return 0.0 0 Functer Return 0.0 0 Functer Return 0.0 0 Functer Return 0.0 0 Stock March 2.2	Inside 20	1	2
Fair catch 0 1 KICKOFF-YARDS 6-384 5-325 Average Yards Per Kickoff 41.0 40 Net Yards Per Kickoff 41.3 40 Touchbacks 3 5 Fair Catch Yards 20 0 Punt returns: Number-Yards-TD 1-0-0 2-3-0 Average Per Return 0.0 1.5 Kickoff returns: Number-Yds-TD 0-0-0 2-41-0 Average Per Return 0.0 0.0 0 Interceptions: Number-Yds-TD 0-0-0 0-0-0 0 Fundle Returns: Number-Yds-TD 0-0-0 0-0-0 0 Fundle Returns: Number-Yds-TD 0-0-0 0-0-0 0 Fundle Returns: Number-Yds-TD 0-0.0 0 0 0 Fundle Returns: Number-Yds-TD 0-0.0 0	50+ Yards	0	0
KICKOFF-YARDS 6-384 5-325 Average Yards Per Kickoff 64.0 65.0 Net Yards Per Kickoff 40 65.0 Net Yards Per Kickoff 3 5 Touchbacks 3 5 Fair Catch Yards 20 0 Punt returns: Number-Yards-TD 1-0-0 2-3-0 Average Per Return 0.0 1.5 Kickoff returns: Number-Yds-TD 0-0-0 2-41-0 Average Per Return 0.0 20.5 Interceptions: Number-Yds-TD 0-0-0 0-0-0 Kickoff returns: Number-Yds-TD 0-0-0 0-0-0 Fumble Returns: Number-Yds-TD 0-0-0 0 Possession Time 35.04 24.56 1st Quarter 05.36 09:24 3rd Quarter 08:54 06:06 Third-Down Conversions 7-16 6-12 Fourth-Down Conversions 3-3 2-2 Field goals 0 0 Sacks By: Number-Yards 2-17 1-6 PAT Kicks	Touchbacks	0	0
Average Yards Per Kickoff 64.0 65.0 Net Yards Per Kickoff 41.3 40 Touchbacks 3 5 Fair Catch Yards 20 0 Punt returns: Number-Yards-TD 10-0 2-3-0 Average Per Return 0.0 1.5 Kickoff returns: Number-Yds-TD 0-0-0 2-41-0 Average Per Return 0.0 0.0 Average Per Returns: Number-Yds-TD 0-0-0 0-0-0 Fundbe Returns: Number-Yds-TD 0-0-0 0-0-0 Fundbe Returns: Number-Yds-TD 0-0-0 0-0-0 Fundbe Returns: Number-Yds-TD 0-0-0 0-0-0 Moscellaneous Yards 0 0 0 Possession Time 35.04 24.56 15 1st Quarter 05.36 09.24 33 22 2nd Quarter 07.52 07.08 14 14 14 Fourt-Down Conversions 7-16 6-12 15 16 12 16 12 16 12 16 12 <td>Fair catch</td> <td>0</td> <td>1</td>	Fair catch	0	1
Net Yards Per Kickoff 41.3 40 Touchbacks 3 5 Fair Catch Yards 20 0 Punt returns: Number-Yards-TD 10-0 2-3-0 Average Per Return 0.0 1.5 Kickoff returns: Number-Yds-TD 0-0-0 2-41-0 Average Per Return 0.0 0.0 Interceptions: Number-Yds-TD 0-0-0 0-0-0 Imube Returns: Number-Yds-TD 0-0-0 0 Fundle Returns: Number-Yds-TD 0-0-0 0 Possession Time 35:04 24:56 1st Quarter 0 0 0 2nd Quarter 07:52 07:08 3'd Quarter 08:54 06:06 Third-Down Conversions 4-4 2-2 Red-Zone Scores-Chances 3-3 2-2 Touchdowns 3 2 2 Field goals 0 0 0 Stacks By: Number-Yards 2-17 1-6 PAT Kicks 24 2-3 Pat Kick	KICKOFF-YARDS	6-384	5-325
Touchbacks 3 5 Fair Catch Yards 20 0 Punt returns: Number-Yards-TD 1-00 2-3-0 Average Per Return 0.0 1.5 Kickoff returns: Number-Yds-TD 0-0-0 20.5 Average Per Return 0.0 0.0 Average Per Return 0.0 0.0 Interceptions: Number-Yds-TD 0-0-0 0-0-0 Fumble Returns: Number-Yds-TD 0-0-0 0 Miscellaneous Yards 0 0 Possession Time 35:04 24:56 1st Quarter 05:36 09:24 2nd Quarter 05:36 09:24 3rd Quarter 05:36 09:24 1hird-Down Conversions 7-16 61:2 Fourth-Down Conversions 3-3 2-2 Touchdowns 3 2 Field goals 0 0 Sacks By: Number-Yards 2-17 1-6 PAT Kicks 2-3 2-17 2PIst Conversions 0-0 0-1 <td>Average Yards Per Kickoff</td> <td>64.0</td> <td>65.0</td>	Average Yards Per Kickoff	64.0	65.0
Fair Catch Yards 20 0 Punt returns: Number-Yards-TD 1-0-0 2-3-0 Average Per Return 0.0 1.5 Kickoff returns: Number-Yds-TD 0-0.0 2-41-0 Average Per Return 0.0 0.0 Interceptions: Number-Yds-TD 0-0-0 0-0-0 Fumble Returns: Number-Yds-TD 0-0-0 0-0-0 Fumble Returns: Number-Yds-TD 0-0-0 0 Possession Time 35:04 24:56 1st Quarter 05:36 09:24 2nd Quarter 06:54 06:06 Third-Down Conversions 7-16 6-12 Fourth-Down Conversions 3-3 2-2 Touchdowns 3-3 2-2 Touchdowns 3-3 2-2 Field goals 0 0 Sacks By: Number-Yards 2-17 1-6 PAT Kicks 4-4 2-3 Pield Goals 0-0 0-1	Net Yards Per Kickoff	41.3	40
Punt returns: Number-Yards-TD 1-0-0 2-3-0 Average Per Return 0.0 1.5 Kickoff returns: Number-Yds-TD 0-0-0 241-0 Average Per Return 0.0 20.5 Interceptions: Number-Yds-TD 0-0-0 0-0-0 Fumble Returns: Number-Yds-TD 0-0-0 0-0-0 Wiscellaneous Yards 0 0 0 Possession Time 35:04 24:56 15 1st Quarter 2:42 02:18 24:56 1st Quarter 0 0 0 2nd Quarter 05:36 09:24 36 3rd Quarter 08:54 06:06 151 Fuirt-Down Conversions 7-16 6-12 152 Fourth-Down Conversions 7-16 6-12 152 Fuirt-Down Conversions 3-3 2-2 152 152 152 152 152 152 152 152 152 152 152 152 152 152 152 152 152 152	Touchbacks	3	5
Average Per Return 0.0 1.5 Kickoff returns: Number-Yds-TD 0-0-0 2-41-0 Average Per Return 0.0 20.5 Interceptions: Number-Yds-TD 0-0-0 0-0-0 Fumble Returns: Number-Yds-TD 0-0-0 0 Fumble Returns: Number-Yds-TD 0-0-0 0 Miscellaneous Yards 0 0 0 Possession Time 35:04 24:56 24:56 1st Quarter 20:536 09:24 24:56 3rd Quarter 05:36 09:24 24:56 3rd Quarter 05:36 06:06 24:56 Fund-Down Conversions 7-16 6-12 22 Fourth-Down Conversions 7-16 6-12 22 Fourth-Down Conversions 3-3 2 22 Touchdowns 3 2 2 33 2 2 Field goals 0 0 0 3 2 2 Field Goals 1-1 0-0 0 3 2<	Fair Catch Yards	20	0
Kickoff returns: Number-Yds-TD 0-0-0 2-41-0 Average Per Return 0.0 20.5 Interceptions: Number-Yds-TD 0-0-0 0-0-0 Fumble Returns: Number-Yds-TD 0-0-0 0 Miscellaneous Yards 0 0 0 Possession Time 35:04 24:56 15 1st Quarter 12:42 02:18 24:56 3rd Quarter 07:52 07:08 16 4th Quarter 08:54 06:06 16 Fourth-Down Conversions 7-16 6-12 16 Fourth-Down Conversions 7.16 6-12 16 Fourth-Down Conversions 3-3 2-2 16 Field goals 0 0 0 16 Sacks By: Number-Yards 2-17 1-6 16 PAT Kicks 4-4 2-3 16 16 PAT Kicks 2-17 1-6 16 16 16 16 16 16 16 16 16 16 1	Punt returns: Number-Yards-TD	1-0-0	2-3-0
Average Per Return 0.0 20.5 Interceptions: Number-Yds-TD 0-0-0 0-0-0 Fumble Returns: Number-Yds-TD 0 0 0 Miscellaneous Yards 0 0 0 Possession Time 35:04 24:56 24:56 1st Quarter 12:42 02:18 24:56 2nd Quarter 05:36 09:24 36:04 3rd Quarter 07:52 07:08 36:04 4th Quarter 08:54 06:06 36:04 Fourth-Down Conversions 7-16 6-12 36:04 Fourth-Down Conversions 3-3 2-2 36:04 <	Average Per Return	0.0	1.5
Interceptions: Number-Yds-TD 0-0-0 0-0-0 Fumble Returns: Number-Yds-TD 0 0 0 Miscellaneous Yards 0 0 0 Possession Time 35:04 24:56 24:56 1st Quarter 12:42 02:18 0 2nd Quarter 05:36 09:24 0 3rd Quarter 07:52 07:08 0 4th Quarter 08:54 06:06 0 Fourth-Down Conversions 7-16 6-12 0 Fourth-Down Conversions 3-3 2-2 0 Fourth-Down Conversions 3-3 2-2 2 Touchdowns 3 2-2 2 <td>Kickoff returns: Number-Yds-TD</td> <td>0-0-0</td> <td>2-41-0</td>	Kickoff returns: Number-Yds-TD	0-0-0	2-41-0
Fumble Returns: Number-Yds-TD 0-0-0 0-0-0 Miscellaneous Yards 0 0 0 Possession Time 35:04 24:56 24:56 1st Quarter 12:42 02:18 0 2nd Quarter 05:36 09:24 0 3rd Quarter 07:52 07:08 0 4th Quarter 08:54 06:06 0 Fourth-Down Conversions 7-16 6-12 0 Fourth-Down Conversions 3-3 2-2 0	Average Per Return	0.0	20.5
Miscellaneous Yards 0 0 Possession Time 35:04 24:56 1st Quarter 12:42 02:18 2nd Quarter 05:36 09:24 3rd Quarter 07:52 07:08 4th Quarter 08:54 06:06 Third-Down Conversions 7-16 6-12 Fourth-Down Conversions 4-4 2-2 Touchdowns 3 2-2 Touchdowns 3 2 Field goals 0 0 Sacks By: Number-Yards 2-17 1-6 PAT Kicks 4-4 2-3 2Pts Conversions 0-0 0 Field Goals 1-1 0-0	Interceptions: Number-Yds-TD	0-0-0	0-0-0
Possession Time 35:04 24:56 1st Quarter 12:42 02:18 2nd Quarter 05:36 09:24 3rd Quarter 07:52 07:08 4th Quarter 08:54 06:06 Third-Down Conversions 7-16 6-12 Fourth-Down Conversions 4-4 2-2 Red-Zone Scores-Chances 3-3 2-2 Touchdowns 3 2 Field goals 0 0 Sacks By: Number-Yards 2-17 1-6 PAT Kicks 4-4 2-3 2Pts Conversions 0-0 0-1 Field Goals 1-1 0-0	Fumble Returns: Number-Yds-TD	0-0-0	0-0-0
1st Quarter 12:42 02:18 2nd Quarter 05:36 09:24 3rd Quarter 07:52 07:08 4th Quarter 08:54 06:06 Third-Down Conversions 7-16 6-12 Fourth-Down Conversions 4-4 2-2 Red-Zone Scores-Chances 3-3 2-2 Touchdowns 3 2 Field goals 0 0 Sacks By: Number-Yards 2-3 1-6 PAT Kicks 4-4 2-3 Pat Sconversions 0-0 0-1 Field Goals 1-1 0-0	Miscellaneous Yards	0	0
2nd Quarter 05:36 09:24 3rd Quarter 07:52 07:08 4th Quarter 08:54 06:06 Third-Down Conversions 7-16 6-12 Fourth-Down Conversions 44 2-2 Fourth-Down Conversions 3-3 2-2 Touchdowns 3 2 Touchdowns 3 2 Field goals 0 0 Sacks By: Number-Yards 2-3 1-6 PAT Kicks 4-4 2-3 Pield Goals 0-0 0-0	Possession Time	35:04	24:56
3rd Quarter 07:52 07:08 4th Quarter 08:54 06:06 Third-Down Conversions 7-16 6-12 Fourth-Down Conversions 4-4 2-2 Red-Zone Scores-Chances 3-3 2-2 Touchdowns 3 2 Field goals 0 0 Sacks By: Number-Yards 2-3 1-6 PAT Kicks 4-4 2-3 Pield Goals 0-0 0-1	1st Quarter		
4th Quarter 08:54 06:06 Third-Down Conversions 7-16 6-12 Fourth-Down Conversions 4-4 2-2 Red-Zone Scores-Chances 3-3 2-2 Touchdowns 3 2 Field goals 0 0 Sacks By: Number-Yards 2-17 1-6 PAT Kicks 4-4 2-3 Ereld Goals 0-0 0-1	2nd Quarter		09:24
Third-Down Conversions7-166-12Fourth-Down Conversions4-42-2Red-Zone Scores-Chances3-32-2Touchdowns32Field goals00Sacks By: Number-Yards2-171-6PAT Kicks4-42-32Pts Conversions0-00-1Field Goals1-10-0	3rd Quarter		
Fourth-Down Conversions4-42-2Red-Zone Scores-Chances3-32-2Touchdowns32Field goals00Sacks By: Number-Yards2-171-6PAT Kicks4-42-32Pts Conversions0-00-1Field Goals1-10-0	4th Quarter	08:54	06:06
Red-Zone Scores-Chances3-32-2Touchdowns32Field goals00Sacks By: Number-Yards2-171-6PAT Kicks4-42-32Pts Conversions0-00-1Field Goals1-10-0	Third-Down Conversions	7-16	
Touchdowns32Field goals00Sacks By: Number-Yards2-171-6PAT Kicks4-42-32Pts Conversions0-00-1Field Goals1-10-0	Fourth-Down Conversions		
Field goals00Sacks By: Number-Yards2-171-6PAT Kicks4-42-32Pts Conversions0-00-1Field Goals1-10-0	Red-Zone Scores-Chances		
Sacks By: Number-Yards 2-17 1-6 PAT Kicks 4-4 2-3 2Pts Conversions 0-0 0-1 Field Goals 1-1 0-0		3	
PAT Kicks 4-4 2-3 2Pts Conversions 0-0 0-1 Field Goals 1-1 0-0	-		
2Pts Conversions 0-0 0-1 Field Goals 1-1 0-0	Sacks By: Number-Yards		
Field Goals 1-1 0-0	PAT Kicks	4-4	2-3
	2Pts Conversions	0-0	
Points off Turnover 7 0	Field Goals		0-0
	Points off Turnover	7	0





FULL GAME WEST VIRGINIA

#	Name		Solo	Ast	Total	Sacks-Yds	TFL-Yds	FF	FR-Yds	Int-Yds	BrUp	Blks	QBH
12	Anthony Wilson Jr		5	3	8	0.0-0	0.0-0	0	0-0	0-0	0	0	0
11	TJ Jackson II		3	3	6	1.0-12	1.5-13	0	0-0	0-0	0	0	0
13	Dontez Fagan		2	4	6	0.0-0	0.0-0	0	0-0	0-0	1	0	0
14	Kekoura Tarnue		3	2	5	0.0-0	0.0-0	1	0-0	0-0	0	0	0
4	Trey Lathan		1	4	5	0.0-0	0.0-0	0	0-0	0-0	0	0	1
1	Garnett Hollis Jr		4	0	4	0.0-0	0.0-0	0	1-0	0-0	2	0	0
35	Reid Carrico		2	2	4	0.0-0	0.0-0	0	0-0	0-0	0	0	0
40	Josiah Trotter		1	3	4	0.0-0	0.0-0	0	0-0	0-0	0	0	1
8	Tyrin Bradley Jr		1	2	3	0.0-0	0.5-0	0	0-0	0-0	0	0	0
99	Hammond Russell IV		1	2	3	1.0-5	1.0-5	0	0-0	0-0	0	0	0
3	Jaheem Joseph		0	2	2	0.0-0	0.0-0	0	0-0	0-0	1	0	0
69	Nate Gabriel		1	0	1	0.0-0	0.0-0	0	0-0	0-0	0	0	0
5	Sean Martin		1	0	1	0.0-0	0.0-0	0	0-0	0-0	0	0	0
17	Zae Jennings		1	0	1	0.0-0	0.0-0	0	0-0	0-0	0	0	0
54	Fatorma Mulbah		1	0	1	0.0-0	1.0-1	0	0-0	0-0	0	0	0
18	Israel Boyce		1	0	1	0.0-0	0.0-0	0	0-0	0-0	0	0	0
92	Asani Redwood		0	1	1	0.0-0	0.0-0	0	0-0	0-0	0	0	0
20	Keyshawn Robinson		0	1	1	0.0-0	0.0-0	0	0-0	0-0	0	0	0
47	Ty French		0	1	1	0.0-0	0.0-0	0	0-0	0-0	0	0	0
23	TJ Crandall		0	1	1	0.0-0	0.0-0	0	0-0	0-0	0	0	0
15	Ben Cutter		0	1	1	0.0-0	0.0-0	0	0-0	0-0	0	0	0
	Τα	otals	28	32	60	2.0-17	4.0-19	1	1-0	0-0	4	0	2

ARIZONA

#	Name		Solo	Ast	Total	Sacks-Yds	TFL-Yds	FF	FR-Yds	Int-Yds	BrUp	Blks	QBH
43	Dalton Johnson		5	8	13	0.0-0	0.5-0	0	0-0	0-0	1	0	0
13	Jack Luttrell		3	8	11	0.0-0	0.0-0	1	0-0	0-0	0	0	0
47	Stanley Ta'ufo'ou		2	6	8	0.0-0	0.5-1	0	0-0	0-0	0	0	0
12	Genesis Smith		3	4	7	0.0-0	0.0-0	0	0-0	0-0	0	0	0
27	Owen Goss		2	4	6	0.0-0	0.5-1	0	0-0	0-0	0	0	0
46	Ta'ita'i Uiagalelei		2	3	5	0.0-0	0.5-0	0	0-0	0-0	0	0	0
11	Chase Kennedy		2	3	5	1.0-6	1.0-6	0	0-0	0-0	0	0	0
3	Tre Smith		0	5	5	0.0-0	0.0-0	0	0-0	0-0	0	0	0
90	Lance Keneley		1	3	4	0.0-0	0.0-0	0	0-0	0-0	0	0	0
1	Tacario Davis		0	4	4	0.0-0	0.0-0	0	0-0	0-0	0	0	0
23	Emmanuel Karnley		2	1	3	0.0-0	0.0-0	0	0-0	0-0	0	0	0
6	Taye Brown		1	2	3	0.0-0	0.0-0	0	0-0	0-0	0	0	0
8	SterIng Lane II		1	0	1	0.0-0	0.0-0	0	0-0	0-0	0	0	0
9	Jackson Holman		0	1	1	0.0-0	0.0-0	0	0-0	0-0	0	0	0
		Totals	24	52	76	1.0-6	3.0-8	1	0-0	0-0	1	0	0





Pos

RB

WR

WR

OL

OL

OL

OL

OL

WR

QB

ΤE

Pos

CB

DL

S

CB

S

DB

LB

LB

DL

DL

LB

WEST VIRGINIA

##

1

24

3

50

55

58

60

66

7

8

87

##

1

11

12

13

14

3

4

40

5

54

8

	ARIZUI	NA		
OFFENSE	Pos	##	OFFENSE	
White, Jahiem	QB	11	Fifita, Noah	
Gallagher III, Rodney	WR	16	Hunter, Chris	
Clement, Hudson	WR	2	Patterson, Jeremiah	
Yates, Brandon	WR	4	McMillan, Tetairoa	
Rimac, Tomas	OL	60	Doost, Alexander	
Malone, Nick	RB	7	Conley, Quali	
Williams IV, Johnny	OL	71	Savaiinaea, Jonah	
Hubbard, Ja'Quay	OL	72	Moe Jr., Wendell	
Ray, Traylon	OL	75	Baker, Josh	
Marchiol, Nicco	OL	77	Wooten, Michael	
Taylor, Kole	TE	84	Olson, Sam	
DEFENSE	Pos	##	DEFENSE	
Hollis Jr, Garnett	CB	1	Davis, Tacario	
Jackson II, TJ	DE	11	Kennedy, Chase	
Wilson Jr, Anthony	S	12	Smith, Genesis	
Fagan, Dontez	DB	13	Luttrell, Jack	
Tarnue, Kekoura	DB	23	Karnley, Emmanuel	
Joseph, Jaheem	DB	27	Goss, Owen	
Lathan, Trey	DL	3	Smith, Tre	
Trotter, Josiah	DB	43	Johnson, Dalton	
Martin, Sean	DL	46	Uiagalelei, Ta'ita'i	
Mulbah, Fatorma	DL	47	Ta'ufo'ou, Stanley	
Bradley Jr, Tyrin	LB	6	Brown, Taye	

ARIZONA

West Virginia

0-Anderson, Jaylen, 10-Williams, Jarel, 15-Cutter, Ben, 17-Jennings, Zae, 18-Boyce, Israel, 19-Washington, Key'on, 2-Robinson, Justin, 20-Robinson, Keyshawn, 22-Hayes II, Michael, 23-Crandall, TJ, 27-Ash, Clay, 29-Fox, Preston, 35-Carrico, Reid, 36-Biser, Caden, 38-Moss, Macguire, 4-Donaldson Jr, CJ, 41-Straw, Oliver, 41-Jones Jr, Curtis, 45-Simmons, Taurus, 47-French, Ty, 48-Cain, Tyler, 56-Weidman, Sullivan, 6-Spells, Jacolby, 65-Terry, Justin, 69-Gabriel, Nate, 78-Bausley, Xavier, 81-Davis, Treylan, 83-Cole, CJ, 88-Sammarco, Jack, 92-Redwood, Asani, 98-Bechdel, Leighton, 99-Russell IV, Hammond

Arizona

13-Hyatt, Devin, 18-Ka'aihue, Kamuela, 19-Salgado-Medina, Michael, 20-Groves-Killebrew, Marquis, 3-Reescano, Kedrick, 31-Holloway, Justin, 33-Loop, Tyler, 42-Lolesio, Dominic, 5-Lemonious-Craig, Montana, 6-Jones, AJ, 8-Lane II, Sterlng, 85-Miranda, Roberto, 88-Burnett, Keyan, 9-Holman, Jackson, 90-Keneley, Lance





WEST VIRGINIA

			Drive Started			Drive En	ded	Cons	umed
Team	Qtr	Spot	Time	Obtained	Spot	Time	How lost	PI - Yds	TOP
WVU	1st	WVU25	15:00	Kickoff	ARIZ27	08:09	*FIELD GOAL	12 - 48	06:51
WVU		WVU19	06:22	Fumble	ARIZ00	00:31	*TOUCHDOWN	10 - 81	05:51
WVU	2nd	WVU25	07:34	Kickoff	ARIZ00	02:55	*TOUCHDOWN	8 - 75	04:39
WVU		WVU19	01:46	Punt	WVU45	00:49	Punt	5 - 26	00:57
WVU	3rd	ARIZ44	12:53	Punt	ARIZ00	07:59	*TOUCHDOWN	8 - 44	04:54
WVU		WVU16	05:22	Punt	WVU19	03:42	Punt	3 - 3	01:40
WVU		WVU25	01:18	Kickoff	ARIZ00	13:31	*TOUCHDOWN	5 - 75	02:47
WVU	4th	WVU25	08:52	Kickoff	WVU25	06:02	Punt	3 - 0	02:50
WVU		WVU25	04:35	Kickoff	WVU44	00:00	End of half	9 - 19	04:35
West Virg	inia		Q1	Q2	Q3	Q4	H1	H2	Total
Time of po	ssession		12:42	05:36	07:52	08:54	4 18:18	16:46	35:04
3rd down c	conversions		3-5	1-3	1-4	2-4	4-8	3-8	7-16
Average fi	eld position		WVU22	WVU22	WVU32	WVU2	25 WVU22	WVU29	WVU26
4th down c	conversions		1-1	1-1	2-2	0-0	2-2	2-2	4-4

ARIZONA

			Drive Starte	ed		Drive E	Inded	Consu	med
Team	Qtr	Spot	Time	Obtained	Spot	Time	How lost	PI - Yds	TOP
ARIZ	1st	ARIZ30	08:02	Kickoff	WVU19	06:22	Fumble	4 - 51	01:40
ARIZ		ARIZ25	00:31	Kickoff	WVU00	07:34	*TOUCHDOWN	14 - 75	07:57
ARIZ	2nd	ARIZ25	02:55	Kickoff	ARIZ33	01:46	Punt	3 - 8	01:09
ARIZ		ARIZ12	00:49	Punt	ARIZ32	00:00	End of half	6 - 20	00:49
ARIZ	3rd	ARIZ12	14:56	Kickoff	ARIZ08	12:53	Punt	34	02:03
ARIZ		ARIZ25	07:59	Kickoff	ARIZ38	05:22	Punt	4 - 13	02:37
ARIZ		ARIZ35	03:42	Punt	WVU00	01:18	*TOUCHDOWN	6 - 65	02:24
ARIZ	4th	ARIZ25	13:31	Kickoff	WVU00	08:52	*TOUCHDOWN	13 - 75	04:39
ARIZ		ARIZ29	06:02	Punt	WVU00	04:35	*TOUCHDOWN	6 - 71	01:27

Arizona	Q1	Q2	Q3	Q4	H1	H2	Total
Time of possession	02:18	09:24	07:08	06:06	11:42	13:14	24:56
3rd down conversions	3-3	1-3	1-3	1-3	4-6	2-6	6-12
Average field position	ARIZ28	ARIZ19	ARIZ24	ARIZ27	ARIZ23	ARIZ25	ARIZ24
4th down conversions	0-0	0-0	0-0	2-2	0-0	2-2	2-2





			Drive Starte	ed		Drive E	inded	Consu	med
Team	Qtr	Spot	Time	Obtained	Spot	Time	How lost	PI - Yds	TOP
WVU	1st	WVU25	15:00	Kickoff	ARIZ27	08:09	*FIELD GOAL	12 - 48	06:51
ARIZ		ARIZ30	08:02	Kickoff	WVU19	06:22	Fumble	4 - 51	01:40
WVU		WVU19	06:22	Fumble	ARIZ00	00:31	*TOUCHDOWN	10 - 81	05:51
ARIZ		ARIZ25	00:31	Kickoff	WVU00	07:34	*TOUCHDOWN	14 - 75	07:57
WVU	2nd	WVU25	07:34	Kickoff	ARIZ00	02:55	*TOUCHDOWN	8 - 75	04:39
ARIZ		ARIZ25	02:55	Kickoff	ARIZ33	01:46	Punt	3 - 8	01:09
WVU		WVU19	01:46	Punt	WVU45	00:49	Punt	5 - 26	00:57
ARIZ		ARIZ12	00:49	Punt	ARIZ32	00:00	End of half	6 - 20	00:49
ARIZ	3rd	ARIZ12	14:56	Kickoff	ARIZ08	12:53	Punt	34	02:03
WVU		ARIZ44	12:53	Punt	ARIZ00	07:59	*TOUCHDOWN	8 - 44	04:54
ARIZ		ARIZ25	07:59	Kickoff	ARIZ38	05:22	Punt	4 - 13	02:37
WVU		WVU16	05:22	Punt	WVU19	03:42	Punt	3 - 3	01:40
ARIZ		ARIZ35	03:42	Punt	WVU00	01:18	*TOUCHDOWN	6 - 65	02:24
WVU		WVU25	01:18	Kickoff	ARIZ00	13:31	*TOUCHDOWN	5 - 75	02:47
ARIZ	4th	ARIZ25	13:31	Kickoff	WVU00	08:52	*TOUCHDOWN	13 - 75	04:39
WVU		WVU25	08:52	Kickoff	WVU25	06:02	Punt	3 - 0	02:50
ARIZ		ARIZ29	06:02	Punt	WVU00	04:35	*TOUCHDOWN	6 - 71	01:27
WVU		WVU25	04:35	Kickoff	WVU44	00:00	End of half	9 - 19	04:35



1st Quarter

Arizona wins toss and defers; WVU will receive; ARI will defend South end-zone. 15:00) #33 T.Loop kickoff 65 yards to the WVU00, Touchback. West Virginia drive starts at 15:00 (15:00) Shotgun #8 N.Marchiol pass complete short right to #1 J.White caught at WVU20, for 4 yards to the WVU29 (#1 1-10 WVU25 T.Davis; #12 G.Smith), out of bounds. (14:36) No Huddle-Shotgun #8 N.Marchiol rush middle for 8 yards gain to the WVU37 (#47 S.Ta'ufo'ou), 1ST DOWN. R1 WVU29 2-6 1-10 WVU37 (14:15) No Huddle-Shotgun #1 J.White rush left for 4 yards gain to the WVU41 (#6 T.Brown; #12 G.Smith) 2-6 WVU41 (13:55) No Huddle-Shotgun #8 N.Marchiol pass incomplete deep right to #24 R.Gallagher III thrown to ARIZ25. WVU41 (13:50) No Huddle-Shotgun #8 N.Marchiol pass complete short middle to #2 J.Robinson caught at WVU45, for 15 yards to P2 3-6 the ARIZ44 (#13 J.Luttrell), 1ST DOWN, PENALTY ARIZ Offside declined. 1-10 ARIZ44 PENALTY WVU False Start (#66 J.Hubbard) 5 yards from ARIZ44 to ARIZ49. NO PLAY. 1-15 ARIZ49 (13:14) No Huddle #4 C.Donaldson Jr rush middle for 6 yards gain to the ARIZ43 (#1 T.Davis; #90 L.Keneley). 2-9 ARIZ43 (12:54) No Huddle #8 N.Marchiol pass complete short left to #81 T.Davis caught at ARIZ40, for 8 yards to the ARIZ35 (#43 D.Johnson). 3-1 ARIZ35 (12:06) Shotgun #4 C.Donaldson Jr rush middle for 7 yards gain to the ARIZ28 (#27 O.Goss; #13 J.Luttrell), 1ST DOWN. R3 1-10 ARIZ28 (11:28) PENALTY ARIZ Offside (#8 S.Lane II) 5 yards from ARIZ28 to ARIZ23. NO PLAY. ARIZ23 (10:59) No Huddle-Shotgun #1 J.White rush middle for 4 yards gain to the ARIZ19 (#6 T.Brown) PENALTY WVU Holding 1-5 (#66 J.Hubbard) 10 yards from ARIZ23 to ARIZ33. NO PLAY. 1-15 ARIZ33 (10:44) No Huddle-Shotgun #8 N.Marchiol pass complete short left to #1 J.White caught at ARIZ34, for 6 yards to the ÀRIZ27 (#6 T.Brown; #12 G.Smith), out of bounds. 2-9 (10:00) Shotgun #1 J.White rush right for 0 yards to the ARIZ27 (#46 T.Uiagalelei) ARIZ27 3-9 ARIZ27 PENALTY WVU False Start (#58 N.Malone) 5 yards from ARIZ27 to ARIZ32. NO PLAY. 3-14 ARIZ32 (08:57) No Huddle-Shotgun #8 N.Marchiol pass complete short left to #2 J.Robinson caught at ARIZ33, for 5 yards to the ARIZ27 (#12 G.Smith; #13 J.Luttrell), out of bounds. 4-9 ARIZ27 (08:09) #22 M.Hayes II field goal attempt from 45 yards GOOD (H: #98 L.Bechdel, LS: #38 M.Moss), clock 08:09. West Virginia 3, Arizona 0. 12 plays, 48 yards, 06:51 (08:07) #22 M.Hayes II kickoff 64 yards to the ARIZ01 #2 J.Patterson return 29 yards to the ARIZ30 (#35 R.Carrico). Arizona drive starts at 08:02 1-10 ARIZ30 (08:01) Shotgun #7 Q.Conley rush middle for 4 yards gain to the ARIZ34 (#11 T.Jackson II). ARIZ34 (07:23) Shotgun #11 N.Fifita pass complete short middle to #4 T.McMillan caught at WVU50, for 28 yards to the WVU38 P1 2-6 (#13 D.Fagan), 1ST DOWN. 1-10 WVU38 (06:57) No Huddle #7 Q.Conley rush middle for 3 yards gain to the WVU35 (#11 T.Jackson II; #8 T.Bradley Jr). (06:30) Shotgun #7 Q.Conley rush right for 16 yards gain to the WVU19 fumbled by #7 Q.Conley at WVU27 forced by #14 2-7 WVU35 K.Tarnue recovered by WVU #1 G.Hollis Jr at WVU19, End Of Play. 4 plays, 51 yards, 01:40 West Virginia drive starts at 06:22 1-10 WVU19 (06:21) Shotgun #1 J.White rush left for 9 yards gain to the WVU28 (#43 D.Johnson), out of bounds. (05:42) No Huddle-Shotgun #8 N.Marchiol pass complete deep left to #7 T.Ray caught at WVU50, for 24 yards to the 2-1 WVU28 P4 ARIZ48 (#13 J.Luttrell), 1ST DOWN. 1-10 ARIZ48 (05:05) No Huddle-Shotgun #8 N.Marchiol rush left for 1 yard gain to the ARIZ47 (#11 C.Kennedy; #43 D.Johnson). 2-9 ARIZ47 (04:43) No Huddle-Shotgun #8 N.Marchiol pass incomplete deep left to #7 T.Ray thrown to ARIZ08. ARIZ47 (04:36) Shotgun #8 N.Marchiol pass complete short middle to #24 R.Gallagher III caught at ARIZ44, for 15 yards to the 3-9 P5 ARIZ32 (#12 G.Smith), 1ST DOWN. 1-10 ARIZ32 (03:58) PENALTY WVU False Start (#65 J.Terry) 5 yards from ARIZ32 to ARIZ37. NO PLAY. 1-15 ARIZ37 (03:41) No Huddle-Shotgun #8 N.Marchiol pass complete short left to #87 K.Taylor caught at ARIZ39, for 15 yards to the P6 ARIZ22 (#27 O.Goss), out of bounds, 1ST DOWN. (02:51) Timeout by WVU. 1-10 ARIZ22 (02:51) Shotgun #1 J.White rush middle for 3 yards gain to the ARIZ19 (#47 S.Ta'ufo'ou; #3 T.Smith). (02:08) #1 J.White rush left for 4 yards gain to the ARIZ15 (#46 T.Uiagalelei; #27 O.Goss). ARIZ19 2-7 (01:23) Shotgun #8 N.Marchiol rush middle for 1 yard gain to the ARIZ14 (#3 T.Smith; #47 S.Ta'ufo'ou). 3-3 ARIZ15 4-2 ARIZ14 (00:37) #98 L.Bechdel rush left for 14 yards gain to the ARIZ00 TOUCHDOWN, clock 00:31, 1ST DOWN. R7 ARIZ03 #22 M.Hayes II kick attempt good (H: #98 L.Bechdel, LS: #38 M.Moss) West Virginia 10, Arizona 0. 10 plays, 81 yards, 05:51

(00:31) #22 M.Hayes II kickoff 65 yards to the ARIZ00, Touchback. Arizona drive starts at 00:31

1-10 ARIZ25 (00:30) Shotgun #11 N.Fifita pass complete short left to #4 T.McMillan caught at ARIZ22, for 3 yards to the ARIZ28 (#99 H.Russell IV; #12 A.Wilson Jr).

		Time		1st D	owns		Conve	ersions			
Summary	Score	Poss	R	Р	Х	т	3rd	4td	Rushing	Passing	Penalties
West Virginia	10	12:42	3	4	0	7	3-5	1-1	11-57	8-10-0-92	4-25
Arizona	0	02:18	0	1	0	1	0-0	0-0	3-23	2-2-0-31	1-5



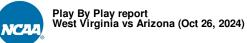


10-0

FIRST QUARTER									WVU				ARIZ	2	
Score									10				0		
FIRST DOWNS									7				1		
RUSHES-YARDS (NET)								11-57				3-23	;	
PASSING YDS (NET)									92				31		
Passes Cmp-Att-Int								-	8-10-0				2-2-0)	
TOTAL OFFENSE PLA	YS-YA	RDS							21-149				5-54		
Fumble Returns-Yards									0-0				0-0		
Punt Returns-Yards									0-0				0-0		
Kickoff Returns-Yards									0-0				1-29)	
Interception Returns-Ya	rds								0-0				0-0		
Punts (Number-Avg)									0-0.0				0-0.0)	
Fumbles-Lost									0-0				1-1		
Penalties-Yards									4-25				1-5		
Possession Time									12:42				02:18	3	
Third-Down Conversions	5								3 of 5				0 of (0	
Fourth-Down Conversion	าร								1 of 1				0 of (0	
Red-Zone Scores-Chan	ces								1-1				1-1		
	WE	ST VI	RGINIA							ARIZO	NA				
Rushing	No.	Gain	Loss	Net	TD	Lg	Avg	Rushing	No.	Gain	Loss	Net	TD	Lg	Avg
Jahiem White	5	20	0	20	0	9	4.0	Quali Conley	3	23	0	23	0	16	7.7
Leighton Bechdel	1	14	0	14	1	14	14.0								
CJ Donaldson Jr	2	13	0	13	0	7	6.5								
Nicco Marchiol	3	10	0	10	0	8	3.3								
Passing	C-A-	I	Yds	TD	Long	3	Sack	Passing	C-A-I	Y	ds T	D	Long	3	Sack
Nicco Marchiol	8-10-	0	92	0	24		0	Noah Fifita	2-2-0	3	1	0	28		0
Receiving	TAR	No.	Yards	s YA	AC '	TD	Long	Receiving	TAR	No.	Yards	YA	C	TD	Long
Justin Robinson	2	2	20	1	7	0	15	Tetairoa McMillan	2	2	31	1	8	0	28
Jahiem White	2	2	10	1	6	0	6								
Traylon Ray	2	1	24	2	2	0	24								
Rodney Gallagher III	2	1	15		2	0	15								
Punting	No.	Yds	Avg	Lor	ng	In20	ТВ	Punting	No.	Yds	Avg	Lor	ng	In20	тв
Punt Returns	No.		Yards		TD	L	ong	Punt Returns	No.		Yards		TD	L	.ong
Kick Returns	No.		Yards		TD	L	ong	Kick Returns	No.		Yards		TD	L	.ong
								Jeremiah Patterson	1		29		0		29
Tackles	UA-	A	Total	:	Sacks		TFL	Tackles	UA-A	4	Total	9	Sacks		TFL
TJ Jackson II	1-1		2		0.0		0.0	Genesis Smith	1-4		5		0.0		0.0
Anthony Wilson Jr	0-1		1		0.0		0.0	Jack Luttrell	2-2		4		0.0		0.0
Dontez Fagan	1-0		1		0.0		0.0	Dalton Johnson	2-1		3		0.0		0.0
Hammond Russell IV	0-1		1		0.0		0.0	Owen Goss	1-2		3		0.0		0.0
Qtr Time Scoring PI															V-H

1st 00:31 WVU - #98 L.Bechdel 14 yd rush (#22 M.Hayes II kick), 10-81, 05:51

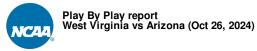




2nd Quarter

			2nd Quarter	
			(14:54) Shotgun #7 Q.Conley rush left for 3 yards gain to the ARIZ31 (#40 J.Trotter; #35 R.Carrico).	
			njured on the play. (14:33) Shotgun #11 N.Fifita pass complete short middle to #2 J.Patterson caught at ARIZ38, for 7 yards to the ARIZ38	P2
1	-10	ARIZ38	(#35 R.Carrico), 1ST DOWN. (14:00) Shotgun #3 K.Reescano rush middle for 2 yards gain to the ARIZ40 (#12 A.Wilson Jr).	
2	2-8	ARIZ40	(13:24) Shotgun #3 K.Reescano rush right for 1 yard gain to the ARIZ41 (#69 N.Gabriel).	
3	8-7	ARIZ41	(12:47) Shotgun #11 N.Fifita pass complete short middle to #4 T.McMillan caught at WVU43, for 19 yards to the WVU40 (#1 G.Hollis Jr), 1ST DOWN.	P3
			(12:10) Shotgun #7 Q.Conley rush middle for 2 yards gain to the WVU38 (#40 J.Trotter; #14 K.Tarnue). (11:36) Shotgun #4 T.McMillan pass complete short right to #11 N.Fifita caught at WVU34, for 14 yards to the WVU24 (#14	P4
1	-10	WVU24	K.Tarnue), out of bounds, 1ST DOWN. (10:50) Shotgun #7 Q.Conley rush middle for 0 yards to the WVU24 (#40 J.Trotter; #35 R.Carrico).	
2	2-10	WVU24	(10:14) Shotgun #11 N.Fifita pass complete short middle to #4 T.McMillan caught at WVU19, for 10 yards to the WVU14 (#3 J.Joseph; #12 A.Wilson Jr), 1ST DOWN.	P5
1	-10 -9	WVU14 WVU13	(09:32) Shotgun #3 K.Reescano rush middle for 1 yard gain to the WVU13 (#40 J.Trotter). (08:52) Shotgun #7 Q.Conley rush right for 6 yards gain to the WVU07 (#12 A.Wilson Jr), out of bounds.	
			(08:16) Shotgun #11 N.Fifita pass complete short left to #4 T.McMillan caught at WVU01, for 6 yards to the WVU01 (#1	P6
1	-G	W//I IO 1	G.Hollis Jr), 1ST DOWN. (07:37) Shotgun #7 Q.Conley rush middle for 1 yard gain to the WVU00 TOUCHDOWN, clock 07:34.	
	-u	WVU03	#33 T.Loop kick attempt good (H: #19 M.Salgado-Medina, LS: #31 J.Holloway).	
			West Virginia 10, Arizona 7.	
			<i>14 plays, 75 yards, 07:57</i> (07:34) #33 T.Loop kickoff 65 yards to the WVU00, Touchback.	
V	Vest	Virginia	drive starts at 07:34	
1	-10	WVU25	(07:33) Shotgun #8 N.Marchiol pass complete short left to #4 C.Donaldson Jr caught at WVU20, for 6 yards to the WVU31	
1	-5	WVI 130	(#6 T.Brown), out of bounds PENALTY ARIZ Offside (#11 C.Kennedy) 5 yards from WVU25 to WVU30. NO PLAY. (07:07) No Huddle-Shotgun #8 N.Marchiol rush middle for 1 yard gain to the WVU31 (#47 S.Ta'ufo'ou; #3 T.Smith).	
2	2-4	WVU31	(06:41) No Huddle-Shotgun #4 C.Donaldson Jr rush left for 2 yards gain to the WVU33 (#11 C.Kennedy).	
			(05:59) Shotgun #4 C.Donaldson Jr rush middle for 4 yards gain to the WVU37 (#13 J.Luttrell; #90 L.Keneley), 1ST DOWN.	R8
			(05:18) Shotgun #1 J.White rush right for 55 yards gain to the ARIZ08 (#27 O.Goss), 1ST DOWN. (04:50) No Huddle-Shotgun #29 P.Fox rush left for 0 yards to the ARIZ08 (#43 D.Johnson; #13 J.Luttrell).	R9
			ei injured on the play.	
2	2-G	ARIŽ08	(04:22) Shotgun #1 J.White rush left for 2 yards gain to the ARIZ06 (#43 D.Johnson), out of bounds.	
3	-G	ARIZ06	(03:50) No Huddle-Shotgun #8 N.Marchiol rush left for 3 yards gain to the ARIZ03 (#1 T.Davis; #11 C.Kennedy).	
4	-G	ARIZ03	(03:02) Timeout by WVU. (03:02) Shotgun #8 N.Marchiol pass complete short left to #3 H.Clement caught at ARIZ00, for 3 yards to the ARIZ00 TOUCHDOWN, clock 02:55.	
-		ARIZ03	#22 M.Hayes II kick attempt good (H: #98 L.Bechdel, LS: #38 M.Moss).	
		ARIZ03	West Virginia 17, Arizona 7.	
Ľ			West Virginia 17, Arizona 7. 8 plays, 75 yards, 04:39 (02:55) #22 M.Hayes II kickoff 65 yards to the ARIZ00, Touchback.	
	Arizo	na drive	West Virginia 17, Arizona 7. 8 plays, 75 yards, 04:39 (02:55) #22 M.Hayes II kickoff 65 yards to the ARIZ00, Touchback. starts at 02:55	
1	Arizo -10	n a drive ARIZ25	West Virginia 17, Arizona 7. 8 plays, 75 yards, 04:39 (02:55) #22 M.Hayes II kickoff 65 yards to the ARIZ00, Touchback. starts at 02:55 (02:53) Shotgun #11 N.Fifita pass complete short left to #88 K.Burnett caught at ARIZ30, for 6 yards to the ARIZ31 (#1 G.Hollis Jr).	
1	Arizo -10 2-4	na drive ARIZ25 ARIZ31	West Virginia 17, Arizona 7. 8 plays, 75 yards, 04:39 (02:55) #22 M.Hayes II kickoff 65 yards to the ARIZ00, Touchback. starts at 02:55 (02:53) Shotgun #11 N.Fifita pass complete short left to #88 K.Burnett caught at ARIZ30, for 6 yards to the ARIZ31 (#1 G.Hollis Jr). (02:19) Shotgun #7 Q.Conley rush middle for 0 yards to the ARIZ31 (#92 A.Redwood; #99 H.Russell IV). (02:00) Timeout.	
1 2 3	Arizo -10 2-4 3-4	n a drive ARIZ25 ARIZ31 ARIZ31	West Virginia 17, Arizona 7. 8 plays, 75 yards, 04:39 (02:55) #22 M.Hayes II kickoff 65 yards to the ARIZ00, Touchback. starts at 02:55 (02:53) Shotgun #11 N.Fifita pass complete short left to #88 K.Burnett caught at ARIZ30, for 6 yards to the ARIZ31 (#1 G.Hollis Jr). (02:19) Shotgun #7 Q.Conley rush middle for 0 yards to the ARIZ31 (#92 A.Redwood; #99 H.Russell IV). (02:00) Timeout. (01:52) Shotgun #11 N.Fifita rush right for 2 yards gain to the ARIZ33 (#4 T.Lathan; #11 T.Jackson II).	
1 2 3 4	Arizo -10 2-4 3-4	na drive ARIZ25 ARIZ31 ARIZ31 ARIZ33	West Virginia 17, Arizona 7. 8 plays, 75 yards, 04:39 (02:55) #22 M.Hayes II kickoff 65 yards to the ARIZ00, Touchback. starts at 02:55 (02:53) Shotgun #11 N.Fifita pass complete short left to #88 K.Burnett caught at ARIZ30, for 6 yards to the ARIZ31 (#1 G.Hollis Jr). (02:19) Shotgun #7 Q.Conley rush middle for 0 yards to the ARIZ31 (#92 A.Redwood; #99 H.Russell IV). (02:00) Timeout. (01:52) Shotgun #11 N.Fifita rush right for 2 yards gain to the ARIZ33 (#4 T.Lathan; #11 T.Jackson II). (01:52) Timeout by WVU. (01:49) #19 M.Salgado-Medina punt 48 yards to the WVU19 fair catch by #29 P.Fox at WVU19. 3 plays, 8 yards, 01:09	
1 2 3 4 V	Arizo -10 2-4 3-4 4-2 Vest	na drive ARIZ25 ARIZ31 ARIZ31 ARIZ33 Virginia	West Virginia 17, Arizona 7. 8 plays, 75 yards, 04:39 (02:55) #22 M.Hayes II kickoff 65 yards to the ARIZ00, Touchback. starts at 02:55 (02:53) Shotgun #11 N.Fifita pass complete short left to #88 K.Burnett caught at ARIZ30, for 6 yards to the ARIZ31 (#1 G.Hollis Jr). (02:19) Shotgun #7 Q.Conley rush middle for 0 yards to the ARIZ31 (#92 A.Redwood; #99 H.Russell IV). (02:00) Timeout. (01:52) Shotgun #11 N.Fifita rush right for 2 yards gain to the ARIZ33 (#4 T.Lathan; #11 T.Jackson II). (01:52) Timeout by WVU. (01:49) #19 M.Salgado-Medina punt 48 yards to the WVU19 fair catch by #29 P.Fox at WVU19. <i>3 plays, 8 yards, 01:09</i> drive starts at 01:46	
1 2 3 4 V 1	Arizo -10 2-4 3-4 4-2 Vest -10	na drive ARIZ25 ARIZ31 ARIZ31 ARIZ33 Virginia WVU19	West Virginia 17, Arizona 7. 8 plays, 75 yards, 04:39 (02:55) #22 M.Hayes II kickoff 65 yards to the ARIZ00, Touchback. starts at 02:55 (02:53) Shotgun #11 N.Fifita pass complete short left to #88 K.Burnett caught at ARIZ30, for 6 yards to the ARIZ31 (#1 G.Hollis Jr). (02:19) Shotgun #7 Q.Conley rush middle for 0 yards to the ARIZ31 (#92 A.Redwood; #99 H.Russell IV). (02:00) Timeout. (01:52) Shotgun #11 N.Fifita rush right for 2 yards gain to the ARIZ33 (#4 T.Lathan; #11 T.Jackson II). (01:52) Timeout by WVU. (01:49) #19 M.Salgado-Medina punt 48 yards to the WVU19 fair catch by #29 P.Fox at WVU19. 3 plays, 8 yards, 01:09 drive starts at 01:46 (01:46) Shotgun #24 R.Gallagher III rush left for 6 yards gain to the WVU25 (#1 T.Davis; #43 D.Johnson), out of bounds. (01:41) No Huddle-Shotgun #8 N.Marchiol rush left for 15 yards gain to the WVU40 fumbled by #8 N.Marchiol at WVU40 forced by #13 J.Luttrell, out of bounds at WVU40, 1ST DOWN. The previous play is under automatic review - "Fumble".	R10
1 2 3 4 V 1 2	Arizo -10 2-4 3-4 2 Vest -10 2-4	na drive ARIZ25 ARIZ31 ARIZ31 ARIZ33 Virginia WVU19 WVU25	West Virginia 17, Arizona 7. 8 plays, 75 yards, 04:39 (02:55) #22 M.Hayes II kickoff 65 yards to the ARIZ00, Touchback. starts at 02:55 (02:53) Shotgun #11 N.Fifita pass complete short left to #88 K.Burnett caught at ARIZ30, for 6 yards to the ARIZ31 (#1 G.Hollis Jr). (02:51) Shotgun #7 Q.Conley rush middle for 0 yards to the ARIZ31 (#92 A.Redwood; #99 H.Russell IV). (02:19) Shotgun #7 Q.Conley rush middle for 0 yards to the ARIZ31 (#92 A.Redwood; #99 H.Russell IV). (02:52) Shotgun #11 N.Fifita rush right for 2 yards gain to the ARIZ33 (#4 T.Lathan; #11 T.Jackson II). (01:52) Shotgun #11 N.Fifita rush right for 2 yards gain to the ARIZ33 (#4 T.Lathan; #11 T.Jackson II). (01:52) Timeout by WVU. (01:49) #19 M.Salgado-Medina punt 48 yards to the WVU19 fair catch by #29 P.Fox at WVU19. <i>3 plays, 8 yards, 01:09</i> drive starts at 01:46 (01:46) Shotgun #24 R.Gallagher III rush left for 6 yards gain to the WVU25 (#1 T.Davis; #43 D.Johnson), out of bounds. (01:46) Shotgun #8 N.Marchiol rush left for 15 yards gain to the WVU40 fumbled by #8 N.Marchiol at WVU40 OWU40 OWU40 OWU40 OWU40 OWU40 <td< td=""><td>R10</td></td<>	R10
1 2 3 4 V 1 2 1	Arizo -10 2-4 3-4 -2 Vest 2-4 -10 2-4	na drive ARIZ25 ARIZ31 ARIZ31 ARIZ33 Virginia WVU19 WVU25 WVU40	West Virginia 17, Arizona 7. 8 plays, 75 yards, 04:39 (02:55) #22 M.Hayes II kickoff 65 yards to the ARIZ00, Touchback. starts at 02:55 (02:53) Shotgun #11 N.Fifita pass complete short left to #88 K.Burnett caught at ARIZ30, for 6 yards to the ARIZ31 (#1 G.Hollis Jr). (02:59) Shotgun #7 Q.Conley rush middle for 0 yards to the ARIZ31 (#92 A.Redwood; #99 H.Russell IV). (02:00) Timeout. (01:52) Shotgun #11 N.Fifita rush right for 2 yards gain to the ARIZ33 (#4 T.Lathan; #11 T.Jackson II). (01:52) Shotgun #11 N.Fifita rush right for 2 yards gain to the ARIZ33 (#4 T.Lathan; #11 T.Jackson II). (01:49) #19 M.Salgado-Medina punt 48 yards to the WVU19 fair catch by #29 P.Fox at WVU19. <i>3 plays, 8 yards, 01:09</i> drive starts at 01:46 (01:46) Shotgun #24 R.Gallagher III rush left for 6 yards gain to the WVU25 (#1 T.Davis; #43 D.Johnson), out of bounds. (01:46) Shotgun #24 R.Gallagher III rush left for 15 yards gain to the WVU40 fumbled by #8 N.Marchiol at WVU40 forced by #13 J.Luttrell, out of bounds at WVU40, 1ST DOWN. The previous play is under automatic review - "Fumble". PLAY STANDS. (01:18) Shotgun #4 C.Donaldson Jr rush middle for 2 yards gain to the WVU42 (#46 T.Uiagalelei; #43 D.Johnson). (01:13) Shotgun #	R10
1 2 3 4 V 1 2 1 2	Arizo -10 2-4 3-4 -2 Vest -10 2-4 -10	na drive ARIZ25 ARIZ31 ARIZ31 ARIZ33 Virginia WVU19 WVU25 WVU40 WVU40	West Virginia 17, Arizona 7. 8 plays, 75 yards, 04:39 (02:55) #22 M.Hayes II kickoff 65 yards to the ARIZ00, Touchback. starts at 02:55 (02:53) Shotgun #11 N.Fifita pass complete short left to #88 K.Burnett caught at ARIZ30, for 6 yards to the ARIZ31 (#1 G.Hollis Jr). (02:19) Shotgun #7 Q.Conley rush middle for 0 yards to the ARIZ31 (#92 A.Redwood; #99 H.Russell IV). (02:00) Timeout. (01:52) Shotgun #11 N.Fifita rush right for 2 yards gain to the ARIZ33 (#4 T.Lathan; #11 T.Jackson II). (01:52) Timeout by WVU. (01:49) #19 M.Salgado-Medina punt 48 yards to the WVU19 fair catch by #29 P.Fox at WVU19. 3 plays, 8 yards, 01:09 drive starts at 01:46 (01:46) Shotgun #24 R.Gallagher III rush left for 6 yards gain to the WVU25 (#1 T.Davis; #43 D.Johnson), out of bounds. (01:41) No Huddle-Shotgun #8 N.Marchiol rush left for 15 yards gain to the WVU40 fumbled by #8 N.Marchiol at WVU40 forced by #13 J.Luttrell, out of bounds at WVU40, 1ST DOWN. The previous play is under automatic review - "Fumble". PLAY STANDS. (01:13) Timeout by ARI. (01:12) Shotgun #8 N.Marchiol pass complete short right to #4 C.Donaldson Jr caught at WVU44, for 3 yards to the WVU45 (#23 E.Karnley; #47 S.Ta'ufo'ou). (01:21) Timeout by ARI. (01:22) Timeout by ARI. (01:21) Shotgun #8 N.Marchiol pass complete short right to #1 J.White caught at WVU45, for 0 yards to the WVU45 (#23<	R10
1 2 3 4 V 1 2 1 2 3	Arizo -10 2-4 3-4 -10 2-4 -10 2-8 3-5	na drive ARIZ25 ARIZ31 ARIZ31 ARIZ33 Virginia WVU19 WVU25 WVU40 WVU42 WVU42	West Virginia 17, Arizona 7. B plays, 75 yards, 04:39 (02:55) #22 M.Hayes II kickoff 65 yards to the ARIZ00, Touchback. starts at 02:55 (02:53) Shotgun #11 N.Fifita pass complete short left to #88 K.Burnett caught at ARIZ30, for 6 yards to the ARIZ31 (#1 G.Hollis Jr). (02:19) Shotgun #7 Q.Conley rush middle for 0 yards to the ARIZ31 (#92 A.Redwood; #99 H.Russell IV). (02:00) Timeout. (01:52) Shotgun #11 N.Fifita rush right for 2 yards gain to the ARIZ33 (#4 T.Lathan; #11 T.Jackson II). (01:52) Shotgun #11 N.Fifita rush right for 2 yards gain to the ARIZ33 (#4 T.Lathan; #11 T.Jackson II). (01:52) Shotgun #11 N.Fifita rush right for 2 yards gain to the ARIZ33 (#4 T.Lathan; #11 T.Jackson II). (01:52) Shotgun #11 N.Fifita rush right for 6 yards gain to the WVU19 fair catch by #29 P.Fox at WVU19. 3 plays, 8 yards, 01:09 drive starts at 01:46 (01:46) Shotgun #24 R.Gallagher III rush left for 6 yards gain to the WVU25 (#1 T.Davis; #43 D.Johnson), out of bounds. (01:41) No Huddle-Shotgun #8 N.Marchiol rush left for 15 yards gain to the WVU40 fumbled by #8 N.Marchiol at WVU40 forced by #13 J.Luttrell, out of bounds at WVU40, 1ST DOWN. The previous play is under automatic review - "Fumble". PLAY STANDS. (01:18) Shotgun #4 C.Donaldson Jr rush middle for 2 yards gain to the WVU42 (#46 T.Uiagalelei; #43 D.Johnson). (01:13) Shotgun #8 N.Marchiol pass comp	R10
1 2 3 4 V 1 2 1 2 3 4	Arizo -10 2-4 3-4 -2 Vest -10 2-4 -10 2-8 3-5 3-5	na drive ARIZ25 ARIZ31 ARIZ31 ARIZ33 Virginia WVU19 WVU25 WVU40 WVU42 WVU45 WVU45	West Virginia 17, Arizona 7. 8 plays, 75 yards, 04:39 (02:55) #22 M.Hayes II kickoff 65 yards to the ARIZ00, Touchback. starts at 02:55 (02:53) Shotgun #11 N.Fifita pass complete short left to #88 K.Burnett caught at ARIZ30, for 6 yards to the ARIZ31 (#1 G.Hollis Jr). (02:19) Shotgun #17 Q.Conley rush middle for 0 yards to the ARIZ31 (#92 A.Redwood; #99 H.Russell IV). (02:00) Timeout. (01:52) Shotgun #11 N.Fifita rush right for 2 yards gain to the ARIZ33 (#4 T.Lathan; #11 T.Jackson II). (01:52) Shotgun #11 N.Fifita rush right for 2 yards gain to the ARIZ33 (#4 T.Lathan; #11 T.Jackson II). (01:52) Shotgun #11 N.Fifita rush right for 2 yards gain to the ARIZ33 (#4 T.Lathan; #11 T.Jackson II). (01:52) Shotgun #11 N.Fifita rush right for 2 yards gain to the WVU19 fair catch by #29 P.Fox at WVU19. 3 plays, 8 yards, 01:09 drive starts at 01:46 (01:46) Shotgun #24 R.Gallagher III rush left for 15 yards gain to the WVU25 (#1 T.Davis; #43 D.Johnson), out of bounds. (01:41) No Huddle-Shotgun #8 N.Marchiol rush left for 15 yards gain to the WVU40 fumbled by #8 N.Marchiol at WVU40 forced by #13 J.Luttrell, out of bounds at WVU40, 1ST DOWN. The previous play is under automatic review - "Fumble". PLAY STANDS. (01:18) Shotgun #8 N.Marchiol pass complete short right to #4 C.Donaldson Jr caught at WVU44, for 3 yards to the WVU45 (#23 E.Karnley; #47 S.Ta'ufo'ou).	R10
1 2 3 4 V 1 2 1 2 3 3 4 4	Arizo -10 2-4 2 Vest -10 2-4 -10 2-8 3-5 3-5 4-5	na drive ARIZ25 ARIZ31 ARIZ31 ARIZ33 Virginia WVU19 WVU25 WVU40 WVU42 WVU45 WVU45 WVU45 MVU45	West Virginia 17, Arizona 7. 8 plays, 75 yards, 04:39 (02:55) #22 M.Hayes II kickoff 65 yards to the ARIZ00, Touchback. starts at 02:55 (02:53) Shotgun #11 N.Fifita pass complete short left to #88 K.Burnett caught at ARIZ30, for 6 yards to the ARIZ31 (#1 G.Hollis Jr). (02:19) Shotgun #7 Q.Conley rush middle for 0 yards to the ARIZ31 (#92 A.Redwood; #99 H.Russell IV). (02:00) Timeout. (01:52) Shotgun #11 N.Fifita rush right for 2 yards gain to the ARIZ33 (#4 T.Lathan; #11 T.Jackson II). (01:52) Shotgun #11 N.Fifita rush right for 2 yards gain to the ARIZ33 (#4 T.Lathan; #11 T.Jackson II). (01:52) Timeout by WVU. (01:49) #19 M.Salgado-Medina punt 48 yards to the WVU19 fair catch by #29 P.Fox at WVU19. 3 plays, 8 yards, 01:09 drive starts at 01:46 (01:46) Shotgun #24 R.Gallagher III rush left for 6 yards gain to the WVU25 (#1 T.Davis; #43 D.Johnson), out of bounds. (01:41) No Huddle-Shotgun #8 N.Marchiol rush left for 15 yards gain to the WVU40 fumbled by #8 N.Marchiol at WVU40 forced by #13 J.Luttrell, out of bounds at WVU40, 1ST DOWN. The previous play is under automatic review - "Fumble". PLAY STANDS. (01:13) Timeout by ARI. (01:12) Shotgun #8 N.Marchiol pass complete short right to #4 C.Donaldson Jr caught at WVU44, for 3 yards to the WVU45 (#23 E.Karnley), aut of bounds. (01:12) Timeout by ARI.	R10
1 2 3 4 V 1 2 3 4 4 4 1	Arizo -10 2-4 3-4 -2 Vest -10 2-4 -10 2-8 3-5 3-5 Arizo -10	na drive ARIZ25 ARIZ31 ARIZ31 ARIZ33 Virginia WVU19 WVU25 WVU40 WVU42 WVU45 WVU45 WVU45 ARIZ12	West Virginia 17, Arizona 7. 8 plays, 75 yards, 04:39 (02:55) #22 M.Hayes II kickoff 65 yards to the ARIZ00, Touchback. starts at 02:55 (02:53) Shotgun #11 N.Fifita pass complete short left to #88 K.Burnett caught at ARIZ30, for 6 yards to the ARIZ31 (#1 G.Hollis Jr). (02:19) Shotgun #7 Q.Conley rush middle for 0 yards to the ARIZ31 (#92 A.Redwood; #99 H.Russell IV). (02:00) Timeout. (01:52) Shotgun #11 N.Fifita rush right for 2 yards gain to the ARIZ33 (#4 T.Lathan; #11 T.Jackson II). (01:52) Timeout by WVU. (01:52) Timeout by WVU. (01:43) #19 M.Salgado-Medina punt 48 yards to the WVU19 fair catch by #29 P.Fox at WVU19. 3 plays, 8 yards, 01:09 drive starts at 01:46 (01:44) No Huddle-Shotgun #8 N.Marchiol rush left for 6 yards gain to the WVU25 (#1 T.Davis; #43 D.Johnson), out of bounds. (01:44) No Huddle-Shotgun #8 N.Marchiol rush left for 15 yards gain to the WVU40 fumbled by #8 N.Marchiol at WVU40 forced by #13 J.Luttrell, out of bounds at WVU40, 1ST DOWN. The previous play is under automatic review - "Fumble". PLAY STANDS. (01:12) Shotgun #8 N.Marchiol pass complete short right to #1 J.White caught at WVU44, for 3 yards to the WVU45 (#23 E.Karnley); #47 S.Ta'ufo'ou). (01:12) Timeout by ARI. (01:13) Timeout by ARI. (01:14) No thy anchiol pass complete short right to #1 J.White caught at WVU45, for 0 yar	R10
1 2 3 4 V 1 2 2 3 4 4 1 2 3 3	Arizo -10 2-4 3-4 -12 -10 2-4 -10 2-8 3-5 -5 -5 -10 2-3 3-3	na drive ARIZ25 ARIZ31 ARIZ31 ARIZ33 Virginia WVU19 WVU25 WVU40 WVU42 WVU42 WVU45 WVU45 WVU45 ARIZ12 ARIZ12 ARIZ19 ARIZ19	West Virginia 17, Arizona 7. B plays, 75 yards, 04:39 (02:55) #22 M.Hayes II kickoff 65 yards to the ARIZ00, Touchback. starts at 02:55 (02:53) Shotgun #11 N.Fifita pass complete short left to #88 K.Burnett caught at ARIZ30, for 6 yards to the ARIZ31 (#1 G.Hollis Jr). (02:19) Shotgun #7 Q.Conley rush middle for 0 yards to the ARIZ31 (#92 A.Redwood; #99 H.Russell IV). (02:19) Shotgun #11 N.Fifita rush right for 2 yards gain to the ARIZ33 (#4 T.Lathan; #11 T.Jackson II). (01:52) Shotgun #11 N.Fifita rush right for 2 yards gain to the ARIZ33 (#4 T.Lathan; #11 T.Jackson II). (01:52) Timeout by WVU. (01:49) #19 M.Salgado-Medina punt 48 yards to the WVU19 fair catch by #29 P.Fox at WVU19. 3 plays, 8 yards, 01:09 drive starts at 01:46 (01:46) Shotgun #24 R.Gallagher III rush left for 15 yards gain to the WVU40 fumbled by #8 N.Marchiol at WVU40 forced by #13 J.Luttrell, out of bounds at WVU40, 1ST DOWN. The previous play is under automatic review - "Fumble". PLAY STANDS. (01:12) Shotgun #4 C.Donaldson Jr rush middle for 2 yards gain to the WVU42 (#46 T.Uiagalelei; #43 D.Johnson). (01:13) Timeout by ARI. (01:12) Timeout by ARI. (01:12) Timeout by ARI. (01:12) Timeout by ARI. (01:12) Shotgun #8 N.Marchiol pass complete short right to #1 J.White	R10
1 2 3 4 V 1 2 3 4 4 1 2 3 3 1	Arizo -10 2-4 3-4 -2 Vest -10 2-8 3-5 4-5 -10 2-3 3-3 -10	na drive ARIZ25 ARIZ31 ARIZ31 ARIZ33 Virginia WVU19 WVU25 WVU40 WVU42 WVU45 WVU45 WVU45 AVU45 ARIZ12 ARIZ12 ARIZ19 ARIZ19 ARIZ26	West Virginia 17, Arizona 7. 8 plays, 75 yards, 04:39 (02:55) #22 M.Hayes II kickoff 65 yards to the ARIZ00, Touchback. starts at 02:55 (02:53) Shotgun #11 N.Fifita pass complete short left to #88 K.Burnett caught at ARIZ30, for 6 yards to the ARIZ31 (#1 G.Hollis Jr). (02:01) Timeout. (02:02) Timeout. (02:03) Fineout. (02:04) Timeout. (02:05) #12 Shotgun #11 N.Fifita rush right for 2 yards gain to the ARIZ33 (#4 T.Lathan; #11 T.Jackson II). (01:52) Shotgun #11 N.Fifita rush right for 2 yards gain to the ARIZ33 (#4 T.Lathan; #11 T.Jackson II). (01:52) Timeout by WVU. (01:49) #19 M.Salgado-Medina punt 48 yards to the WVU19 fair catch by #29 P.Fox at WVU19. <i>3 plays, 8 yards, 01:09</i> drive starts at 01:46 (01:46) Shotgun #2 R.Gallagher III rush left for 6 yards gain to the WVU25 (#1 T.Davis; #43 D.Johnson), out of bounds. (01:41) No Huddle-Shotgun #8 N.Marchiol rush left for 15 yards gain to the WVU40 fumbled by #8 N.Marchiol at WVU40 (01:41) No Huddle-Shotgun #1 AL.Uttrell, out of bounds at WVU40, 1ST DOWN. The previous play is under automatic review - "Fumble". PLAY STANDS. (01:13) Timeout by ARI. (01:14) Shotgun #4 C.Donaldson Jr rush middle for 2 yards gain to the WVU42 (#46 T.Uiagalelei; #43 D.Johnson). (01:13) Timeout by ARI.	
1 2 3 4 1 2 1 2 3 4 4 1 2 3 4 1 2 3 1 2	Arizo -10 2-4 -2 Vest -10 2-4 -10 2-4 3-5 4-5 -10 2-3 -10 2-10	na drive ARIZ25 ARIZ31 ARIZ31 ARIZ33 Virginia WVU19 WVU25 WVU40 WVU42 WVU45 WVU45 WVU45 MVU45 ARIZ12 ARIZ12 ARIZ19 ARIZ19 ARIZ26 ARIZ26	West Virginia 17, Arizona 7. B plays, 75 yards, 04:39 (02:55) #22 M.Hayes II kickoff 65 yards to the ARIZ00, Touchback. starts at 02:55 (02:53) Shotgun #11 N.Fifita pass complete short left to #88 K.Burnett caught at ARIZ30, for 6 yards to the ARIZ31 (#1 G.Hollis Jr). (02:19) Shotgun #7 Q.Conley rush middle for 0 yards to the ARIZ31 (#92 A.Redwood; #99 H.Russell IV). (02:19) Shotgun #11 N.Fifita rush right for 2 yards gain to the ARIZ33 (#4 T.Lathan; #11 T.Jackson II). (01:52) Shotgun #11 N.Fifita rush right for 2 yards gain to the ARIZ33 (#4 T.Lathan; #11 T.Jackson II). (01:52) Timeout by WVU. (01:49) #19 M.Salgado-Medina punt 48 yards to the WVU19 fair catch by #29 P.Fox at WVU19. 3 plays, 8 yards, 01:09 drive starts at 01:46 (01:46) Shotgun #24 R.Gallagher III rush left for 15 yards gain to the WVU40 fumbled by #8 N.Marchiol at WVU40 forced by #13 J.Luttrell, out of bounds at WVU40, 1ST DOWN. The previous play is under automatic review - "Fumble". PLAY STANDS. (01:12) Shotgun #4 C.Donaldson Jr rush middle for 2 yards gain to the WVU42 (#46 T.Uiagalelei; #43 D.Johnson). (01:13) Timeout by ARI. (01:12) Timeout by ARI. (01:12) Timeout by ARI. (01:12) Timeout by ARI. (01:12) Shotgun #8 N.Marchiol pass complete short right to #1 J.White	
1 2 3 4 1 2 1 2 3 4 4 1 2 3 4 1 2 3 1 2	Arizo -10 2-4 -2 Vest -10 2-4 -10 2-4 3-5 4-5 -10 2-3 -10 2-10	na drive ARIZ25 ARIZ31 ARIZ31 ARIZ33 Virginia WVU19 WVU25 WVU40 WVU42 WVU45 WVU45 WVU45 MVU45 ARIZ12 ARIZ12 ARIZ19 ARIZ19 ARIZ26 ARIZ26	West Virginia 17, Arizona 7. 8 plays, 75 yards, 04:39 (02:55) #22 M.Hayes II kickoff 65 yards to the ARI/200, Touchback. starts at 02:55 (02:53) Shotgun #11 N.Fifita pass complete short left to #88 K.Burnett caught at ARI/230, for 6 yards to the ARI/231 (#1 G.Hollis Jr). (02:50) Shotgun #11 N.Fifita rush right for 0 yards to the ARI/231 (#92 A.Redwood; #99 H.Russell IV). (02:00) Timeout. (01:52) Shotgun #11 N.Fifita rush right for 2 yards gain to the ARI/233 (#4 T.Lathan; #11 T.Jackson II). (01:52) Timeout by WVU. (01:49) #19 M.Salgado-Medina punt 48 yards to the WVU19 fair catch by #29 P.Fox at WVU19. 3 plays, 8 yards, 01:09 drive starts at 01:46 (01:44) No Huddle-Shotgun #8 N.Marchiol rush left for 6 yards gain to the WVU25 (#1 T.Davis; #43 D.Johnson), out of bounds. (01:41) No Huddle-Shotgun #8 N.Marchiol rush left for 15 yards gain to the WVU42 (#46 T.Uiagalelei; #43 D.Johnson). (01:18) Shotgun #4 C.Donaldson Jr rush middle for 2 yards gain to the WVU42 (#46 T.Uiagalelei; #43 D.Johnson). (01:13) Timeout by ARI. (01:12) Shotgun #8 N.Marchiol pass complete short right to #1 J.White caught at WVU44, for 3 yards to the WVU45 (#23 E.Karnley); aut of bounds. (01:12) Shotgun #8 N.Marchiol pass complete short right to #1 J.White caught at WVU45, for 0 yards to the WVU45 (#23 E.Karnley), out of bounds. (01:01)	





		Time		1st D	owns		Conve	ersions			
Summary	Score	Poss	R	Р	Х	т	3rd	4td	Rushing	Passing	Penalties
West Virginia	7	05:36	3	0	0	3	1-3	1-1	10-90	3-3-0-6	0-0
Arizona	7	09:24	1	5	0	6	4-6	0-0	12-31	7-10-0-69	1-5



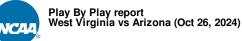


7-7

SECOND QUARTER								W					ARIZ	Z	
Score								7	7				7		
FIRST DOWNS								3	3				6		
RUSHES-YARDS (NET)							10-	-90				12-3	1	
PASSING YDS (NET)								6	6				69		
Passes Cmp-Att-Int								3-3	3-0				7-10-	0	
TOTAL OFFENSE PLA	AYS-YAR	RDS						13-	-96				22-10	00	
Fumble Returns-Yards								0-	-0				0-0		
Punt Returns-Yards								0-	-0				1-4		
Kickoff Returns-Yards								0-	-0				0-0		
Interception Returns-Ya	ards							0-	-0				0-0		
Punts (Number-Avg)								1-4	7.0				1-48.	0	
Fumbles-Lost								1.	-0				0-0	-	
Penalties-Yards								0-	-				1-5		
Possession Time								05:	-				09:2	4	
Third-Down Conversion	s							1 0					4 of		
Fourth-Down Conversio	-							10	-				0 of	-	
Red-Zone Scores-Chan	-							1-					0-0	-	
	WE	ST VI	RGINIA							ARIZO	ΝΔ				
Rushing		Gain	Loss	Net	TD	Lg	Avg	Rushing	No.	Gain	Loss	Net	TD	Lg	Av
Jahiem White	2	57	0	57	0	55	28.5	Quali Conley	7	18	0	18	1	6	2.0
Nicco Marchiol	3	19	0	19	0	15	6.3	Noah Fifita	2	9	0	9	0	7	4.5
CJ Donaldson Jr	3	8	0	8	0	4	2.7	Kedrick Reescano	3	4	0	4	0	2	1.3
Rodney Gallagher III	1	6	0	6	0	6	6.0								
Passing	C-A-I	Y	′ds T	D	Long	3	Sack	Passing	C-A-I	Y	ds	TD	Lon	g	Sack
Nicco Marchiol	3-3-0		6	1	3	-	0	Noah Fifita	6-9-0	5	5	0	19	-	0
								Tetairoa McMillan	1-1-0	1	4	0	14		0
Receiving	TAR	No.	Yards	YA	AC 1	TD	Long	Receiving	TAR	No.	Yards	5 Y	AC	TD	Long
Hudson Clement	1	1	3	C)	1	3	Tetairoa McMillan	3	3	35		8	0	19
CJ Donaldson Jr	1	1	3	1		0	3	Noah Fifita	1	1	14		10	0	14
Jahiem White	1	1	0	C)	0	0	Jeremiah Patterson	2	1	7		0	0	7
								Quali Conley	1	1	7		6	0	7
Punting	No.	Yds	Avg	Lor	na	In20	ТВ	Punting	No.	Yds		L	ong	In20	TE
Oliver Straw	1	47	47.0	47	-	1	0	Michael Salgado-Medina	-	48	48.0		48	1	0
Punt Returns	No.		Yards	-	TD	L	.ong	Punt Returns	No.		Yards		TD	L	ong
							5	Jeremiah Patterson	1		4		0		4
Kick Returns	No.		Yards	-	TD	L	.ong	Kick Returns	No.		Yards		TD	L	ong
Tackles	UA-A	•	Total		Sacks		TFL	Tackles	UA-		Total		Sacks		TFL
Josiah Trotter	1-3		4		0.0		0.0	Dalton Johnson	1-3		4		0.0		0.0
Anthony Wilson Jr	2-1		3		0.0		0.0	Jack Luttrell	1-2		3		0.0		0.0
Garnett Hollis Jr	3-0		3		0.0		0.0	Chase Kennedy	1-1		2		0.0		0.0
Kekoura Tarnue	2-1		3		0.0		0.0	Emmanuel Karnley	1-1		2		0.0		0.0
Qtr Time Scoring P			5		0.0		0.0				-		0.0		0.0 V-H
and time acound P															V-F

2nd 02:55 WVU - #3 H.Clement 3 yd pass from #8 N.Marchiol (#22 M.Hayes II kick), 8-75, 04:39





2rd Quarter

		3rd Quarter	
A ria	ono drivo	(15:00) #22 M.Hayes II kickoff 65 yards to the ARIZ00 #2 J.Patterson return 12 yards to the ARIZ12 (#17 Z.Jennings). starts at 14:56	
		(14:56) Shotgun #11 N.Fifita pass complete short left to #16 C.Hunter caught at ARIZ18, for 6 yards to the ARIZ18 (#14 K.Tarnue; #13 D.Fagan).	
2-4	ARIZ18	(14:21) Shotgun #11 N.Fifita sacked for loss of 12 yards to the ARIZ06 (#11 T.Jackson II).	
3-16	ARIZ06	(13:43) Shotgun #7 Q.Conley rush middle for 2 yards gain to the ARIZ08 (#47 T.French; #13 D.Fagan).	
4-14	ARIZ08	(12:59) #19 M.Salgado-Medina punt 36 yards to the ARIZ44, out of bounds at ARIZ44. 3 plays, -4 yards, 02:03	
Wes	t Virginia	drive starts at 12:53	
		(12:52) Shotgun #24 R.Gallagher III rush left for 6 yards gain to the ARIZ38 (#11 C.Kennedy; #13 J.Luttrell).	
2-4	ARIZ38	(12:18) Shotgun #1 J.White rush right for 3 yards gain to the ARIZ35 (#12 G.Smith; #6 T.Brown) PENALTY WVU Holding (#55 T.Rimac) 10 yards from ARIZ38 to ARIZ48. NO PLAY.	
2-14	ARIZ48	(11:45) Shotgun #8 N.Marchiol pass complete short middle to #87 K.Taylor caught at ARIZ44, for 6 yards to the ARIZ42	
<u> </u>		(#43 D.Johnson).	
3-8	ARIZ42	(11:06) Shotgun #8 N.Marchiol pass complete short left to #4 C.Donaldson Jr caught at WVU47, for 4 yards to the ARIZ38 (#23 E.Karnley), out of bounds PENALTY ARIZ Offside (#42 D.Lolesio) 5 yards from ARIZ42 to ARIZ37. NO PLAY.	
3-3	ARIZ37	(10:40) Shotgun #8 N.Marchiol pass incomplete short left to #1 J.White thrown to ARIZ41. The previous play is under	
		automátic review - "Incomplete pass". PLAY OVERTURNED. (Original Play: (10:40) Shotgun #8 N.Marchiol rush left for 4	
4-3	ABIZ37	yards loss to the ARIZ41 fumbled by #8 N.Marchiol at ARIZ41, out of bounds at ARIZ41). (10:38) Shotgun #8 N.Marchiol pass complete short left to #2 J.Robinson caught at ARIZ36, for 8 yards to the ARIZ29 (#27	P11
		O.Goss; #43 D.Johnson), 1ST DOWN.	
1-10	ARIZ29	(10:12) Shotgun #4 C.Donaldson Jr rush left for 1 yard loss to the ARIZ30 (#27 O.Goss; #43 D.Johnson).	
2-11	ARIZ30 ARIZ25	(09:38) Shotgun #8 N.Marchiol rush right for 5 yards gain to the ARIZ25, out of bounds at ARIZ25. (08:54) Shotgun #8 N.Marchiol rush left for 5 yards gain to the ARIZ20 (#43 D.Johnson).	
4-1	ARIZ20	(08:03) Shotgun #4 C.Donaldson Jr rush middle for 20 yards gain to the ARIZ00 TOUCHDOWN, clock 07:59, 1ST DOWN.	R12
	ARIZ03	#22 M.Hayes II kick attempt good (H: #98 L.Bechdel, LŚ: #38 M.Moss).	
		West Virginia 24, Arizona 7. 8 plays, 44 yards, 04:54	
		(07:59) #22 M.Hayes II kickoff 65 yards to the ARIZ00, Touchback.	
		starts at 07:59	_
1-10	ARIZ25	(07:57) Shotgun #11 N.Fifita pass complete short right to #4 T.McMillan caught at ARIZ38, for 13 yards to the ARIZ38, out of bounds at ARIZ38, 1ST DOWN.	P8
1-10	ARIZ38	(07:26) Shotgun #11 N.Fifita pass complete short middle to #16 C.Hunter caught at ARIZ35, for 4 yards to the ARIZ42 (#12 A.Wilson Jr).	
2-6	ARIZ42	(06:50) Shotgun #11 N.Fifita rush right for 15 yards gain to the WVU43, End Of Play PENALTY ARIZ Holding (#85 R.Miranda) 10 yards from ARIZ42 to ARIZ32. NO PLAY.	
		(06:24) Shotgun #11 N.Fifita pass incomplete short right to #4 T.McMillan thrown to ARIZ45.	
3-16	ARIZ32	(06:18) Shotgun #11 N.Fifita pass complete short middle to #88 K.Burnett caught at ARIZ31, for 6 yards to the ARIZ38 (#13	
4-10	ARIZ38	D.Fagan; #23 T.Crandall). (05:33) #19 M.Salgado-Medina punt 46 yards to the WVU16 #29 P.Fox return 0 yards to the WVU16 (#13 J.Luttrell; #9	
	/	J.Holman).	
Wee	+ Virainia	drive starts at 05:22 4 plays, 13 yards, 02:37	
		(05:20) Shotgun #8 N.Marchiol rush left for 2 yards gain to the WVU18 (#8 S.Lane II), out of bounds.	
2-8	WVU18	(04:37) #4 C.Donaldson Jr rush middle for 1 yard gain to the WVU19 (#90 L.Keneley).	
3-7	WVU19	(03:52) Shotgun #8 N.Marchiol pass incomplete short middle to #87 K.Taylor thrown to WVU25 broken up by #43	
4-7	WVU19	D.Johnson. (03:46) #41 O.Straw punt 46 yards to the ARIZ35, out of bounds at ARIZ35. <i>3 plays, 3 yards, 01:40</i>	
Ariz	ona drive	starts at 03:42	
		(03:42) Shotgun #7 Q.Conley rush middle for 18 yards gain to the WVU47 (#8 T.Bradley Jr), 1ST DOWN.	R9
		(03:11) Shotgun #11 N.Fifita pass incomplete short right thrown to WVU35 QB hurried by #40 J.Trotter. (03:04) Shotgun #7 Q.Conley rush right for 1 yard loss to the WVU48 (#54 F.Mulbah).	
		(02:24) Shotgun #11 N.Fifita pass complete deep left to #4 T.McMillan caught at WVU25, for 23 yards to the WVU25 (#18	P10
		I.Boyce), out of bounds, 1ST DOWN, PENALTY WVU Holding declined. (01:54) Timeout by ARI.	
		(01:54) Shotgun #7 Q.Conley rush middle for 2 yards gain to the WVU23 (#11 T.Jackson II).	
2-8		(01:25) Shotgun #11 N.Fifita pass complete deep middle to #84 S.Olson caught at WVU00, for 23 yards to the WVU00 TOUCHDOWN, clock 01:18, 1ST DOWN.	P11
	WVU03	#33 T.Loop kick attempt failed (H: #19 M.Salgado-Medina, LS: #31 J.Holloway). West Virginia 24, Arizona 13.	
L		6 plays, 65 yards, 02:24	I
		(01:18) #33 T.Loop kickoff 65 yards to the WVU00, Touchback.	
Wes	t Virginia	drive starts at 01:18	

1-10 WVU25 (01:17) Shotgun #8 N.Marchiol sacked for loss of 6 yards to the WVU19 (#11 C.Kennedy).
2-16 WVU19 (00:35) Shotgun #24 R.Gallagher III rush left for 7 yards gain to the WVU26 (#43 D.Johnson; #13 J.Luttrell).

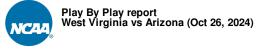
		Time		1st D	owns		Conve	ersions			
Summary	Score	Poss	R	Р	Х	Т	3rd	4td	Rushing	Passing	Penalties
West Virginia	7	07:52	1	1	0	2	0-3	2-2	9-39	2-4-0-14	1-10
Arizona	6	07:08	1	3	0	4	1-3	0-0	5-9	6-8-0-75	2-15





-YAR	DS						9 	7 2 39 4 4-0 -53				6 4 5-9 75 6-8-0 13-8)	
-YAR	DS						9 - 2- 13	-39 4 4-0				5-9 75 6-8-0)	
-YAR	DS						2- 13	4 4-0				75 6-8-0)	
-YAR	DS						2- 13	4-0				6-8-(
-YAR	DS						13							
-YAR	DS							-53				13-8	4	
													•	
							C	-0				0-0		
							1	-0				0-0		
							(-0				1-12	2	
							(-0				0-0		
							1-4	6.0				2-41.	0	
							C	-0				0-0		
							1	10				2-15	5	
							07	:52				07:0	8	
							0	of 3				1 of	3	
							2	of 2				0 of	0	
							1	-1				0-0		
WES	ST VI	RGINIA							ARIZO	DNA				
o. (Gain	Loss	Net	TD	Lg .	Avg	Rushing	No.	Gain	Loss	Net	TD	Lg	Avç
}	21	1	20	1	20	6.7	Quali Conley	4	22	1	21	0	18	5.2
2	13	0	13	0	7	6.5	Noah Fifita	1	0	12	-12	0	0	-12.0
ŀ	12	6	6	0	5	1.5								
C-A-I	Y	ds T	ГD	Long	Sa	ack	Passing	C-A-	I Y	ds ⁻	ГD	Long	g	Sack
2-4-0	1	14	0	8		1	Noah Fifita	6-8-0) 7	75	1	23		1
AR	No.	Yards	YA	С ТД) Lo	ong	Receiving	TAR	No.	Yards	5 Y.	AC	TD	Long
1	1	8	7	0		8	Tetairoa McMillan	3	2	36		0	0	23
2	1	6	2	0		6	Chris Hunter	2	2	10		7	0	6
1	0	0	0	0		0	Sam Olson	1	1	23		0	1	23
							Keyan Burnett	1	1	6		7	0	6
о.	Yds	Avg	Lon	g In	20	тв	Punting	No.	Yds	Avg	Lo	ong	In20	ТВ
1	46	46.0	46	()	0	Michael Salgado-Medir	a 2	82	41.0		16	1	0
No.		Yards	Т	D	Lon	g	Punt Returns	No.		Yards		TD	L	ong
1		0	(C	0									
No.		Yards	Т	D	Lon	g	Kick Returns	No.		Yards		TD	L	ong
							Jeremiah Patterson	1		12		0		12
UA-A		Total	S	acks	T	FL	Tackles	UA	A	Total		Sacks		TFL
0-3		3		0.0	0	.0	Dalton Johnson	2-3	3	5		0.0		0.5
2-0		2		1.0	1	.0	Jack Luttrell	0-3	3	3		0.0		0.0
1-0		1		0.0	0	.0	Chase Kennedy	1-1		2		1.0		1.0
1-0		1		0.0	1	.0	Owen Goss	0-2	2	2		0.0		0.5
														V-H
onalds	on .lr	20 vd rus	sh (#22	M. Have	s II kir	k) 8-44	04:54							7-0
	WES p. () p. () p. () p. () d. () C-A-I 2 2-4-0 AR 1 2-4-0 AR 1 1 No. 1 No. UA-A 0-3 2-0 1-0 1-0 1-0 1-0 1-0	WEST VIII o. Gain 3 21 2 13 4 12 C-A-I Y 2-4-0 1 4 12 C-A-I Y 2-4-0 1 1 1 2 1 1 1 2 1 1 46 No. 1 0-3 2-0 1-0 1-0 1-0 1-0	A Cain Loss 3 21 1 2 13 0 4 12 6 C-A-I Yds 1 2-4-0 14 4 AR No. Yards 1 1 8 2 1 6 1 0 0 o. Yds Avg 1 46 46.0 No. Yards 1 0 0 No. Yards 1 0 1 0-3 3 2 1-0 1 1 0-3 3 2 1-0 1 1 0-3 3 2 1-0 1 1 0-3 3 2 1-0 1 1	VIEST VIRGINIA o. Gain Loss Net 3 21 1 20 2 13 0 13 4 12 6 6 C-A-I Yds TD 2-4-0 14 0 AR No. Yards YAV 1 1 8 7 2 1 6 2 1 0 0 0 0 Vards Yavi 1 1 0 0 0 0. Yards T 1 1 0 0 0 0. Yards T 1 1 0 0 0 0.3 3 2 2 1 0-3 3 2 2 1 1-0 1 1 1 1 1-0 1 1 1 1 <	VIRGINIA o. Gain Loss Net TD 3 21 1 20 1 2 13 0 13 0 4 12 6 6 0 C-A-I Yds TD Long 2-4-0 14 0 8 AR No. Yards YAC TD 1 1 8 7 0 2 1 6 2 0 1 1 8 7 0 2 1 6 2 0 1 0 0 0 0 0 0 0 0 0 1 46 46.0 46 0 No. Yards TD 0 0 1 0 0 0 0 2 2 2 1.0 1 1-0 1 </td <td>MEST VIRGINIA o. Gain Loss Net TD Lg 3 21 1 20 1 20 2 13 0 13 0 7 4 12 6 6 0 5 C-A-I Yds TD Long Sa 2-4-0 14 0 8 7 0 2-4-0 14 0 8 7 0 2-4-0 14 0 8 7 0 2-4-0 14 0 8 7 0 2 1 6 2 0 1 0 1 0 0 0 0 0 1 0 46 46.0 46 0 0 0 No. Yards TD Long Long 1 0-3 3 0.0 0 0 0 2-0</td> <td>WEST VIRGINIA o. Gain Loss Net TD Lg Avg 3 21 1 20 1 20 6.7 2 13 0 13 0 7 6.5 4 12 6 6 0 5 1.5 C-A-I Yds TD Long Sack 2-4-0 14 0 8 1 AR No. Yards YAC TD Long 1 1 8 7 0 8 2 1 6 2 0 6 1 0 0 0 0 Yds Avg Long 1 46 46.0 46 0 0 No. Yards TD Long 1 0 0 0 0 0 No. Yards TD Long 1 0 0 0 No. 2 1</td> <td>0 doe 2 doe 3 doe 2 doe 2 doe 2 doe 3 doe 2 doe 2 doe 3 doe 2 doe 2 doe 3 doe 3</td> <td>No. Image: Solution of the solution of</td> <td>0 of 3 2 of 2 1-1 VESTVIRGINIA CRIM CRIM CRIM CRIM CRIM CRIM CRIM CRIM CRIM CRIM CRIM CRIM CRIM CRIM CRIM CRIM CRIM CRIM CRIM CRIM CRIM CA-I Y CA-I Y CA-I Y CA-I Y CA-I Y CA-AI Y CA-AI Y CA-AI Y CA-AI Y CA-AI Y CA</td> <td>0 of 3 2 of 2 1-1 VEST VERGINIA ARI loss Net TD Long 2 1 20 6.7 2 1 20 6.7 2 1 20 6.7 2 1 2 C-A-I Vds C-A-I Yds 7 ARI No. Yards YAC TD Long ARI No. Yards YAC TD Long 1 6 C-A-I Yds Telairoa McMillan 3 2 C-A-I Yds 1 I I I I</td> <td>0 of 3 2 of 2 1-1 KIRCINIA KIRCINIA</td> <td>0 of 3 1 of 2 of 2 0 of 3 0 of 3 1 of 2 of 2 0 of 3 VEST VIRGINIA KINA KINA Colspan="4">Colspan="4" Colspan="4">Colspan="4"Colspan="4" Colspa</td> <td>No of 3 1 of 3 2 of 2 0 of 0 1-1 </td>	MEST VIRGINIA o. Gain Loss Net TD Lg 3 21 1 20 1 20 2 13 0 13 0 7 4 12 6 6 0 5 C-A-I Yds TD Long Sa 2-4-0 14 0 8 7 0 2-4-0 14 0 8 7 0 2-4-0 14 0 8 7 0 2-4-0 14 0 8 7 0 2 1 6 2 0 1 0 1 0 0 0 0 0 1 0 46 46.0 46 0 0 0 No. Yards TD Long Long 1 0-3 3 0.0 0 0 0 2-0	WEST VIRGINIA o. Gain Loss Net TD Lg Avg 3 21 1 20 1 20 6.7 2 13 0 13 0 7 6.5 4 12 6 6 0 5 1.5 C-A-I Yds TD Long Sack 2-4-0 14 0 8 1 AR No. Yards YAC TD Long 1 1 8 7 0 8 2 1 6 2 0 6 1 0 0 0 0 Yds Avg Long 1 46 46.0 46 0 0 No. Yards TD Long 1 0 0 0 0 0 No. Yards TD Long 1 0 0 0 No. 2 1	0 doe 2 doe 3 doe 2 doe 2 doe 2 doe 3 doe 2 doe 2 doe 3 doe 2 doe 2 doe 3	No. Image: Solution of the solution of	0 of 3 2 of 2 1-1 VESTVIRGINIA CRIM CRIM CRIM CRIM CRIM CRIM CRIM CRIM CRIM CRIM CRIM CRIM CRIM CRIM CRIM CRIM CRIM CRIM CRIM CRIM CRIM CA-I Y CA-I Y CA-I Y CA-I Y CA-I Y CA-AI Y CA-AI Y CA-AI Y CA-AI Y CA-AI Y CA	0 of 3 2 of 2 1-1 VEST VERGINIA ARI loss Net TD Long 2 1 20 6.7 2 1 20 6.7 2 1 20 6.7 2 1 2 C-A-I Vds C-A-I Yds 7 ARI No. Yards YAC TD Long ARI No. Yards YAC TD Long 1 6 C-A-I Yds Telairoa McMillan 3 2 C-A-I Yds 1 I I I I	0 of 3 2 of 2 1-1 KIRCINIA KIRCINIA	0 of 3 1 of 2 of 2 0 of 3 0 of 3 1 of 2 of 2 0 of 3 VEST VIRGINIA KINA KINA Colspan="4">Colspan="4" Colspan="4">Colspan="4"Colspan="4" Colspa	No of 3 1 of 3 2 of 2 0 of 0 1-1

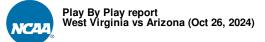




4th Quarter

		4th Quarter	
3-9	WVU26	(15:00) Shotgun #8 N.Marchiol pass complete short middle to #3 H.Clement caught at WVU43, for 17 yards to the WVU43,	P13
		End Of Play, 1ST DOWN. (14:20) Shotgun #1 J.White rush right for 3 yards gain to the WVU46 (#47 S.Ta'ufo'ou). (13:40) #8 N.Marchiol pass complete deep right to #7 T.Ray caught at ARIZ22, for 54 yards to the ARIZ00 TOUCHDOWN,	P14
	481703	clock 13:31, 1ST DOWN. #22 M.Hayes II kick attempt good (H: #98 L.Bechdel, LS: #38 M.Moss).	
	AIIIZUJ	West Virginia 31, Arizona 13.	
		5 plays, 75 yards, 02:47	
		(13:31) #22 M.Hayes II kickoff 60 yards to the ARIZ05 fair catch by #2 J.Patterson at ARIZ05. starts at 13:31	
2-10	ARIZ25	 (13:29) Shotgun #11 N.Fifita pass incomplete short right to #2 J.Patterson thrown to ARIZ30 broken up by #13 D.Fagan. (13:24) Shotgun #7 Q.Conley rush middle for 11 yards gain to the ARIZ36 (#12 A.Wilson Jr), 1ST DOWN. (13:03) No Huddle-Shotgun #11 N.Fifita pass incomplete short left to #4 T.McMillan thrown to ARIZ46 broken up by #1 G.Hollis Jr. 	R12
2-10	ARIZ36	(12:57) Shotgun #11 N.Fifita pass complete short middle to #84 S.Olson caught at ARIZ41, for 9 yards to the ARIZ45 (#1 G.Hollis Jr).	
3-1 <i>#11</i> :		(12:36) No Huddle-Shotgun #7 Q.Conley rush middle for 1 yard loss to the ARIZ44 (#11 T.Jackson II; #8 T.Bradley Jr).	
4-2 1-10	ARIZ44 WVU49	(12:11) Shotgun #16 C.Hunter rush right for 7 yards gain to the WVU49 (#13 D.Fagan; #3 J.Joseph), 1ST DOWN. (11:39) Shotgun #11 N.Fifita pass complete short left to #7 Q.Conley caught at ARIZ47, for 7 yards to the WVU42 (#4 T.Lathan; #15 B.Cutter).	R13
2-3 2-8 3-8	WVU47	 (11:15) PENALTY ARIZ False Start (#11 N.Fifita) 5 yards from WVU42 to WVU47. NO PLAY. (10:58) Shotgun #11 N.Fifita pass incomplete short left thrown to WVU35 QB hurried by #4 T.Lathan. (10:51) Shotgun #11 N.Fifita pass complete short right to #3 K.Reescano caught at WVU49, for 1 yard to the WVU46 (#13 D.Fagan), out of bounds. 	
4-7		(10:16) Shotgun #11 N.Fifita pass complete short middle to #4 T.McMillan caught at WVU35, for 17 yards to the WVU29 (#12 A.Wilson Jr; #4 T.Lathan), 1ST DOWN.	P14
1-10	WVU29	(09:41) Shotgun #11 N.Fifita sacked for loss of 5 yards to the WVU34 (#99 H.Russell IV).	
2-15 3-15	WVU34 WVU34	(09:05) Shotgun #11 N.Fifita pass incomplete short middle thrown to WVU35. (09:01) Shotgun #11 N.Fifita pass complete deep middle to #4 T.McMillan caught at WVU00, for 34 yards to the WVU00 TOUCHDOWN, clock 08:52, 1ST DOWN.	P15
	WVU03	#11 N.Fifita pass attempt failed.	
		West Virginia 31, Arizona 19. 13 plays, 75 yards, 04:39	
		(08:52) #33 T.Loop kickoff 65 yards to the WVU00, Touchback.	
		drive starts at 08:52	
1-10	WVU25	(08:52) Shotgun #1 J.White rush right for 12 yards gain to the WVU37 (#13 J.Luttrell), out of bounds PENALTY WVU Holding (#87 K.Taylor) 10 yards from WVU25 to WVU15. NO PLAY.	
		(08:23) Shotgun #8 N.Marchiol rush middle for 4 yards gain to the WVU19 (#46 T.Uiagalelei). (07:40) Shotgun #8 N.Marchiol pass complete short left to #24 R.Gallagher III caught at WVU15, for 1 yard loss to the WVU18 (#47 S.Ta'ufo'ou; #46 T.Uiagalelei).	
3-17 4-10	WVU18 WVU25	(06:55) Shotgun #1 J.White rush right for 7 yards gain to the WVU25 (#6 T.Brown). (06:08) #41 O.Straw punt 45 yards to the ARIZ30 muffed by #2 J.Patterson at ARIZ30, out of bounds at ARIZ29. 3 plays. 0 yards. 02:50	
Arizo	ona drive	starts at 06:02	
1-10	ARIZ29	(06:02) Shotgun #11 N.Fifita pass complete short left to #16 C.Hunter caught at ARIZ27, for 16 yards to the ARIZ45 (#12 A.Wilson Jr), 1ST DOWN.	P16
		(05:39) No Huddle-Shotgun #11 N.Fifita pass complete deep middle to #4 T.McMillan caught at WVU12, for 49 yards to the WVU06 (#4 T.Lathan), 1ST DOWN.	P17
		njured on the play. (05:06) Shotgun #11 N.Fifita pass incomplete short left to #5 M.Lemonious-Craig thrown to WVU00 broken up by #1	
2-G 3-G		 G.Hollis Jr. (05:00) Shotgun #11 N.Fifita pass incomplete short right to #4 T.McMillan thrown to WVU00. (04:56) Shotgun #11 N.Fifita pass incomplete short middle to #4 T.McMillan thrown to WVU00 PENALTY WVU Holding (#1 G.Hollis Jr) 3 yards from WVU06 to WVU03, 1ST DOWN. NO PLAY. 	X18
1-G 2-G		(04:51) Shotgun #4 T.McMillan pass incomplete short left to #11 N.Fifita thrown to WVU06. (04:42) #11 N.Fifita rush right for 3 yards gain to the WVU00 TOUCHDOWN, clock 04:35.	
	K.Tarnue	injured on the play.	
	vv v UU3	#33 T.Loop kick attempt good (H: #19 M.Salgado-Medina, LS: #31 J.Holloway). West Virginia 31, Arizona 26.	<u> </u>
		6 plays, 71 yards, 01:27	•
West	t Virginia	(04:35) #33 T.Loop kickoff 65 yards to the WVU00, Touchback. drive starts at 04:35	
		(04:34) Shotgun #8 N.Marchiol pass complete short left to #87 K.Taylor caught at WVU28, for 7 yards to the WVU32 (#12 G.Smith).	
2-3 3-2 1-10	WVU33	(03:51) Shotgun #1 J.White rush middle for 1 yard gain to the WVU33 (#43 D.Johnson; #3 T.Smith). (03:04) Shotgun #1 J.White rush middle for 3 yards gain to the WVU36 (#12 G.Smith), 1ST DOWN. (02:18) Shotgun #1 J.White rush left for 1 yard gain to the WVU37 (#90 L.Keneley; #47 S.Ta'ufo'ou).	R15
2-9	WVU37	(02:14) Timeout by ARI. (02:14) Shotgun #24 R.Gallagher III rush middle for 2 yards gain to the WVU39 (#13 J.Luttrell; #3 T.Smith).	
3-7	WVU39	(02:09) Timeout by ARI. (02:08) Shotgun #8 N.Marchiol pass complete short right to #0 J.Anderson caught at WVU37, for 9 yards to the WVU48 (#23 E.Karnley), out of bounds, 1ST DOWN.	P16

POWERED BY **genius sports**



		(02:00) Timeout.
1-10	WVU48	(01:59) Kneel down by West Virginia at WVU46 for loss of 2 yards.
2-12	WVU46	(01:01) Kneel down by West Virginia at WVU45 for loss of 1 yard.
		(00:34) Timeout by WVU.

(00:34) Timeout by WVU. 3-13 WVU45 (00:32) Kneel down by West Virginia at WVU44 for loss of 1 yard. *9 plays, 19 yards, 04:35*

		Time		1st D	owns		Conve	ersions			
Summary	Score	Poss	R	Р	Х	Т	3rd	4td	Rushing	Passing	Penalties
West Virginia	7	08:54	1	3	0	4	3-5	0-0	10-17	5-5-0-86	2-13
Arizona	13	06:06	2	4	1	7	1-3	2-2	5-15	7-14-0-133	1-5





7-13

FOURTH QUARTER								WVU				ARIZ		
Score								7				13		
FIRST DOWNS								4				7		
RUSHES-YARDS (NE	T)						1	0-17				5-15		
PASSING YDS (NET)								86				133		
Passes Cmp-Att-Int							Ę	5-5-0				7-14-(C	
TOTAL OFFENSE PL	AYS-YAF	RDS					1:	5-103				19-14	8	
Fumble Returns-Yards								0-0				0-0		
Punt Returns-Yards								0-0				11		
Kickoff Returns-Yards								0-0				0-0		
Interception Returns-Y	ards							0-0				0-0		
Punts (Number-Avg)							1	-45.0				0-0.0)	
Fumbles-Lost								0-0				1-0		
Penalties-Yards								2-13				1-5		
Possession Time								8:54				06:06	6	
Third-Down Conversior	ıs							of 5				1 of 3		
Fourth-Down Conversion	ons							of 0				2 of 2		
Red-Zone Scores-Char	nces							0-0				1-1		
		ST VI	RGINIA						ARIZ	ΟΝΔ				
Rushing		Gain	Loss	Net	TD L	g Avg	Rushing	No.	Gain	Loss	Net	TD	Lg	Avg
Jahiem White	5	15	0	15		7 3.0	Quali Conley	2	11	1	10	0	11	5.0
Nicco Marchiol	1	4	0	4	0 4	4.0	Chris Hunter	1	7	0	7	0	7	7.0
Rodney Gallagher III	1	2	0	2	0 2	2 2.0	Noah Fifita	2	3	5	-2	1	3	-1.0
TEAM	3	0	4	-4	0 () -1.3								
Passing	C-A-I	Y	Yds T		Long	Sack	Passing	C-A	-1	Yds	TD	Lon	q	Sack
Nicco Marchiol	5-5-0		36	1	54	0	Noah Fifita	7-13	-0	133	1	49	-	1
							Tetairoa McMillan	0-1-	0	0	0	0		0
Receiving	TAR	No.	Yards	YAG	с тр	Long	Receiving	TAR	No.	Yards	YA		TD	Long
Traylon Ray	1	1	54	22	1	54	Tetairoa McMillan	5	3	100	1		1	49
Hudson Clement	1	1	17	0	0	17	Chris Hunter	1	1	16	1	8	0	16
Jaylen Anderson	1	1	9	11	0	9	Sam Olson	1		9	4		0	
Kole Taylor		1 1 7		4 (7	Quali Conley	1 1		7	11		0	
Punting	No.	Yds	Avg	Long			Punting	No. Yds		-			In20	ТВ
Oliver Straw	1	45	45.0	45	0	0	T unting		145	Alg	201	'9		
Punt Returns	No.			TD		Long	Punt Returns	No.		Yards	•	TD	L	ong
						- 3	Jeremiah Patterson	1		-1		0		0
Kick Returns	No.		Yards TD		D	Long	Kick Returns	No.		Yards		-		ong
Tackles	UA-A		Total Sac		acks	TFL	Tackles	UA-A		Total	Sacks		TFL	
Anthony Wilson Jr	2-1		3		0.0	0.0	Stanley Ta'ufo'ou	1-2		3	0.0		0.5	
Trey Lathan	1-2		3	0.0		0.0	Genesis Smith	2-0		2	0.0			0.0
Dontez Fagan	1-1		2 0.0		0.0	0.0	Ta'ita'i Uiagalelei	1-1		2	0.0			
Ben Cutter	0-1		1 0.0			0.0	Tre Smith	0-2		2	0.0			
Qtr Time Scoring F														V-H
-	<u> </u>	vd pa	ss from #	8 N.Mar	chiol (#2:	2 M.Haves	II kick), 5-75, 02:47							7-0
	-					-	n pass from #11 N.Fifita failed	d) 13-75	04.30					7-6
100.02 ATTZ #4	1. INCOMING	un 04 y	a pass in			.0- 0.015		a), 10-70	, 04.03					7-0

4th 04:35 ARIZ - #11 N.Fifita 3 yd rush (#33 T.Loop kick), 6-71, 01:27

